



Nearly optimal resolution estimate for the two-dimensional super-resolution and a new algorithm for direction of arrival estimation with uniform rectangular array

P. Liu and H. Ammari

Research Report No. 2022-17 May 2022

Seminar für Angewandte Mathematik Eidgenössische Technische Hochschule CH-8092 Zürich Switzerland

Funding SNF: 200021--200307

Nearly optimal resolution estimate for the two-dimensional super-resolution and a new algorithm for direction of arrival estimation with uniform rectangular array *

Ping Liu[†] Habib Ammari[†]

In this paper, we develop a new technique to obtain nearly optimal estimates of the computational resolution limits introduced in [42-44] for two-dimensional super-resolution problems. Our main contributions are fivefold: (i) Our work improves the resolution estimates for number detection and location recovery in two-dimensional super-resolution problems to nearly optimal; (ii) As a consequence, we derive a stability result for a sparsity-promoting algorithm in twodimensional super-resolution problems (or Direction of Arrival problems (DOA)). The stability result exhibits the optimal performance of sparsity promoting in solving such problems; (iii) Our techniques pave the way for improving the estimates for resolution limits in higher-dimensional super-resolutions to nearly optimal; (iv) Inspired by these new techniques, we propose a new coordinatecombination-based model order detection algorithm for two-dimensional DOA estimation and theoretically demonstrate its optimal performance, and (v) we also propose a new coordinate-combination-based MUSIC algorithm for superresolving sources in two-dimensional DOA estimation. It has excellent performance and enjoys many advantages compared to the conventional DOA algorithms. The coordinate-combination idea seems to be a promising way for multidimensional DOA estimation.

Mathematics Subject Classification: 94A08,94A12, 42A05, 65J22, 65F99,65K99

^{*}This work was supported in part by the Swiss National Science Foundation grant number 200021–200307.

[†]Department of Mathematics, ETH Zürich, Rämistrasse 101, CH-8092 Zürich, Switzerland (ping.liu@sam.math.ethz.ch, habib.ammari@math.ethz.ch).

Keywords: two-dimensional super-resolution, direction of arrival algorithms, resolution estimates, stability results, sparsity-promoting algorithm, model order detection, MUSIC algorithm

1. Introduction

It is well-known that the physical nature of wave propagation and diffraction imposes a fundamental barrier in the resolution of imaging systems, which is termed diffraction limit or resolution limit. Since the famous works of Abbe [1] and Rayleigh [55] for quantifying the resolution limit, it is widely used in practice to date that the resolution limit is near half of the wavelength (see, for instance, [5,6]). Although this kind of resolution limit was widely used, it is lack of mathematical foundations and not that applicable to modern imaging modalities [15,54]. From the mathematical perspective, the resolution limit could only be set when taking into account the noise [12,21,23] and surpassing these classical resolution limits is very promising for imaging modalities with high signal-to-noise ratio (SNR). This understanding motivates new works on deriving more rigorous resolution limits [30, 31, 47, 48]. At the beginning of this century, the dependence of two-point resolution on the noise level has been thoroughly investigated from the perspective of statistical inference [61–63], but the resolution estimates for resolving multiple sources only achieve breakthroughs in recent years due to its nonlinearity.

To understand the resolution in resolving multiple sources, in the earlier works [42–44] we have defined "computational resolution limits" for number detection and location recovery in the one- and multi-dimensional super-resolution problems and characterized them by the signal-to-noise ratio, cutoff frequency, and number of sources. In [43], we derived sharp estimates for the computational resolution limits in one dimensional super-resolution problems. We extended the estimations to multi-dimensional cases in [42], but the new estimation is not that sharp due to the techniques of projection used there. Specifically, the upper bound for the resolution increases rapidly as the source number n and space dimensionality k increases. To address this issue, this paper aims to derive better and nearly optimal estimates for the computational resolution limits in two-dimensional super-resolution problems and provide a better way to tackle general multi-dimensional cases. The main contribution of our work are fivefold: (i) Our work improves the resolution estimates in [42] for number detection and location recovery in two-dimensional super-resolution problems to nearly optimal; (ii) As a consequence, we derive a stability result for a sparsity-promoting algorithm in two-dimensional super-resolution problems (or Direction of Arrival problems (DOA)). Although it is well-known that the total variation optimization [11] and many other convex optimization based algorithms [68] have a resolution limit near the Rayleigh limit [16, 22, 67], our stability result exhibits the optimal super-resolution ability of l_0 -minimization in solving such problems; (iii) Our techniques reduce the resolution limit problem to a geometric problem, which paves the way for improving the estimates for resolution limits in higher dimensions to nearly optimal; (iv) Inspired by the techniques used in the proofs, we propose a new coordinate-combination-based model order detection algorithm for two-dimensional DOA problems and demonstrate its optimal performance both theoretically and numerically, and (v) we also propose a new coordinate-combination-based MUSIC (states for MUltiple SIgnal Classification) algorithm for super-resolving sources in two-dimensional DOA estimation. Our original algorithm enjoys certain advantages compared to the conventional DOA algorithms. We also exhibit numerically the phase transition phenomenon of the algorithm, which demonstrates its excellent resolving capacity. The coordinate-combination idea seems to be a promising direction for multi-dimensional DOA estimations.

1.1. Existing works on the resolution limit problem

The first theory for quantifying the resolution limit was derived by Ernst Abbe [1,71]. Since then, there have been various proposals for the resolution limit [33,55,59,64], among which the famous and widely used ones are the Rayleigh limit [55] and the full width at half maximum (FWHM) [20]. However, these classical resolution limits neglect the effect of noise and hence are not mathematically rigorous [12,21,23]. From a mathematical perspective, there is no resolution limit when one has perfect access of the exact intensity profile of the diffraction images. Therefore, the resolution limit can only be rigorously set when taking into account the measurement noise or aberration to preclude perfect access to the diffraction images. Based on this understanding, many works were devoted to characterize the dependence of the two-point resolution on the signal-to-noise ratio from the perspective of statistical inference [30, 31, 47, 48, 61–63]. These classical and semi-classical limits of two-point resolution have been well-studied and we refer the reader to [12, 17, 21, 41] for more detailed introductions.

For the resolution limit of superresolving multiple point sources, the problem becomes much more difficult due to the high degree of nonlinearity. To our knowledge, the first breakthrough was achieved by Donoho in 1992 [24]. He considered a grid setting where a discrete measure is supported on a lattice (spacing by Δ) and regularized by a so-called "Rayleigh index" b. The problem is to reconstruct the amplitudes of the grid points from their noisy Fourier data in $[-\Omega,\Omega]$ with Ω being the band limit. He demonstrated that the minimax error for the amplitude reconstruction is bounded from below and above by $SRF^{2b-1}\sigma$ and $SRF^{2b+1}\sigma$ respectively with σ being the noise level and the super-resolution factor SRF = $1/(\Omega \Delta)$. His results emphasize the importance of sparsity and signal-to-noise in super-resolution. But the estimate has not been improved until recent years. In recent years, due to the enormous development of super-resolution modalities in biological imaging [10,29,32,57,70] and the popularity of researches of super-resolution algorithms in applied mathematics [7,11,22, 25, 38, 40, 50, 51, 53, 68, 69], the inherent superresolving capacity of the imaging problem is drawing increasing interest and has been well-studied for the one-dimensional case. In [19], the authors considered resolving n-sparse point sources supported on a grid and improved the results of Donoho. They showed that the minimax error in the amplitude recovery scales as $SRF^{2n-1}\sigma$ in the presence of noise with intensity σ . The case of multi-clustered point sources was considered in [8,37] and similar minimax error estimations were derived. In [4,9], the authors considered the minimax error for recovering off-the-grid point sources. Based on an analysis of the "prony-type system", they derived bounds for both amplitude and location reconstructions of the point sources. More precisely, they showed that for $\sigma \lesssim (SRF)^{-2p+1}$,

where p is the number of point sources in a cluster, the minimax error for the amplitude and the location recoveries scale respectively as $(SRF)^{2p-1}\sigma$ and $(SRF)^{2p-2}\sigma/\Omega$, while for the isolated non-clustered source, the corresponding minimax error for the amplitude and the location recoveries scale respectively as σ and σ/Ω . We also refer the reader to [12,49] for understanding the resolution limit from the perceptive of sample complexity and to [16,67] for the resolving limit of some algorithms.

On the other hand, in order to characterize the exact resolution rather than the minimax error in recovering multiple point sources, in the earlier works [42–44] we have defined "computational resolution limits" which characterize the minimum required distance between point sources so that their number and locations can be stably resolved under certain noise level. By developing a nonlinear approximation theory in a so-called Vandermonde space, we have derived sharp bounds for computational resolution limits in the one-dimensional super-resolution problem. In particular, we have showed in [43] that the computational resolution limits for the number and location recoveries should be respectively $\frac{C_{\text{num}}}{\Omega}(\frac{\sigma}{m_{\text{min}}})^{\frac{1}{2n-2}}$ and $\frac{C_{\text{supp}}}{\Omega}(\frac{\sigma}{m_{\text{min}}})^{\frac{1}{2n-1}}$, where C_{num} and C_{supp} are constants and m_{min} is the minimum strength of the point sources. We have extended these estimates to multi-dimensional cases in [42] but the results are not that optimal due to the projection techniques used there. In this paper, we improve the estimates for the two-dimensional super-resolution problem by a new technique. The improvements shall be discussed in detail in Section 2. Also, our new technique paves the way for improving the results in higher-dimensional super-resolution problems.

1.2. DIRECTION OF ARRIVAL ESTIMATION

Our work also inspires new ideas for the two-dimensional direction of arrival estimation. Direction of arrival (DOA) estimation refers to the process of retrieving the direction information of several electromagnetic waves/sources from the received data of a number of antenna elements in a specific array. It is an important problem in array signal processing and finds wide applications in radar, sonar, wireless communications, etc; see, for instance, [6].

In one-dimensional DOA estimation, if the antenna elements are uniformly spaced in a line, the well-known MUSIC, ESPRIT algorithms, and other subspace methods can resolve the direction of each incident signal/source with high resolution. But for the two-dimensional DOA estimation with regular rectangular array (URA) where both azimuth and elevation angles should be determined, these subspace methods cannot be simply extended to the two-dimensional case to directly determine the azimuth and elevation angle of each source. A major idea to solve the two-dimensional DOA problem is to decompose it into two independent one-dimensional DOA estimations in which the subspaces methods can be leveraged to efficiently restore the direction components of sources corresponding to *x*-axis and *y*-axis. We call the methods with this decoupling idea as one-dimensional-based algorithms throughout the paper for convenience of discussion. It is worth emphasizing that other ways for directly obtaining the azimuth and elevation angles of each source were also considered [39, 76, 78], but the signal processing in a higher dimensional space damped their computational efficiency.

Although the one-dimensional-based algorithms are usually much more computationally efficient, they still suffer from some issues: (i) the loss of distance separation for *x*-axis or

y-axis components; (ii) pair matching of the estimated elevation and azimuth angles. For the first issue, the x-axis (or y-axis) components of two sources may be closely spaced even though the two sources are far away in the two-dimensional space. This causes very unstable reconstruction of the one-dimensional components and the sources. Most of the researches usually ignored these issues and some papers proposed different ways to enhance the reconstruction but the proposed methods are complicated [72, 73]. For example, in [73], the authors utilized Taylor expansion, subspace projection, and a tree structure to enhance the reconstruction when the recovered one-dimensional components are unstable. The second issue is that the pair matching of the estimated elevation and azimuth angles is very time consuming when dealing with multiple components of sources. It usually requires a complex process or two-dimensional search [18, 35, 46, 66, 78].

In this paper, we propose a new efficient one-dimensional-based algorithm for the two-dimensional DOA estimation which solves the above two issues in a simple way. First, our algorithm employs a new idea named coordinate-combination to avoid severe loss of distance separation between sources in certain region; see Section 5.4 for the detailed discussion. On the other hand, unlike conventional one-dimensional-based algorithms, the pair matching problem of our algorithm is a simple balanced assignment problem [52] which can be solved efficiently by many algorithms such as the Hungarian algorithm.

1.3. Organization of the paper

The rest of the paper is organized in the following way. In Section 2, we present the main results on computational resolution limits for the number detection and the location recovery in the two-dimensional super-resolution problem. We also provide a stability result for a sparsity promoting algorithm. In Section 3, we prove the main results in Section 2. Inspired by the techniques in the proofs, in Section 4 and Section 5 we introduce respectively the coordinate-combination-based number detection and source recovery algorithms in two-dimensional DOA estimations. We also conduct numerical experiments to demonstrate their super-resolution capability. Section 6 presents a nonlinear approximation theory in Vandermonde space which is also a main part in proving our main results. Section 7 is devoted to some conclusions and future works. In the appendix, we prove a technical lemma.

2. Main results

2.1. Model setting

We consider the following model of a linear combination of point sources in a two-dimensional space:

$$\mu = \sum_{j=1}^{n} a_j \delta_{\mathbf{y}_j},$$

where δ denotes Dirac's δ -distribution in \mathbb{R}^2 , $\mathbf{y}_j \in \mathbb{R}^2$, $1 \le j \le n$, which are the supports of the measure, represent the locations of the point sources and $a_j \in \mathbb{C}$, $1 \le j \le n$, their amplitudes. We remark that, throughout the paper, we will use bold symbols for vectors and matrices, and

ordinary ones for scalar values. We call that the measure μ is n-sparse if all a_j 's are nonzero. We denote by

$$m_{\min} = \min_{j=1,\dots,n} |a_j|, \quad D_{\min} = \min_{p \neq j} ||\mathbf{y}_p - \mathbf{y}_j||_1.$$
 (2.1)

We assume that the available measurement is the noisy Fourier data of μ in a bounded domain, that is,

$$\mathbf{Y}(\boldsymbol{\omega}) = \mathscr{F}\mu(\boldsymbol{\omega}) + \mathbf{W}(\boldsymbol{\omega}) = \sum_{i=1}^{n} a_{j} e^{i\mathbf{y}_{j}^{\mathsf{T}}\boldsymbol{\omega}} + \mathbf{W}(\boldsymbol{\omega}), \ \boldsymbol{\omega} \in [0, \Omega]^{2},$$
(2.2)

where $\mathscr{F}\mu$ denotes the Fourier transform of μ , Ω is the cut-off frequency, and \mathbf{W} is the noise. We assume that

$$||\mathbf{W}(\boldsymbol{\omega})||_{\infty} < \sigma$$

where σ is the noise level. We are interested in the resolution limit for a cluster of tightly spaced point sources. To be more specific, we denote by

$$B_{\delta,\infty}(\mathbf{x}) := \left\{ \mathbf{y} \mid \mathbf{y} \in \mathbb{R}^2, ||\mathbf{y} - \mathbf{x}||_{\infty} < \delta \right\},$$

and assume that $\mathbf{y}_j \in B_{\frac{(n-1)\pi}{6\Omega},\infty}(\mathbf{0}), j=1,\cdots,n$, or equivalently $||\mathbf{y}_j||_{\infty} < \frac{(n-1)\pi}{6\Omega}$.

The inverse problem we are interested in is to recover the discrete measure μ from the above noisy measurement **Y**.

2.2. COMPUTATIONAL RESOLUTION LIMIT FOR NUMBER DETECTION IN THE TWO-DIMENSIONAL SUPER-RESOLUTION PROBLEM

In this section, we estimate the super-resolving capacity of the source number detection in two-dimensional super-resolution problems. To be specific, we will define and characterize a computational resolution limit for the corresponding number detection problems. Our main results are built upon delicate analysis of the σ -admissible measure defined below.

Definition 2.1. Given a measurement \mathbf{Y} , we say that $\hat{\mu} = \sum_{j=1}^{m} \hat{a}_j \delta_{\hat{\mathbf{y}}_j}$, $\hat{\mathbf{y}}_j \in \mathbb{R}^2$ is a σ -admissible discrete measure of \mathbf{Y} if

$$||\mathcal{F}\hat{\mu}(\boldsymbol{\omega}) - \mathbf{Y}(\boldsymbol{\omega})||_{\infty} < \sigma$$
, for all $\boldsymbol{\omega} \in [0,\Omega]^2$.

Note that the set of σ -admissible measures of **Y** characterizes all possible solutions to the inverse problem with the given measurement **Y**. If all σ -admissible measures have at least n supports, then detecting the correct source number is possible, for example by targeting at the sparsest admissible measures. However, if there exists one σ -admissible measure with less than n supports, detecting the source number n is impossible without additional prior information. This leads to the following new definition of resolution limit, named computational resolution limit.

Definition 2.2. The computational resolution limit to the number detection problem in two dimensions is defined as the smallest nonnegative number $\mathcal{D}_{2,num}$ such that for all n-sparse measures $\sum_{j=1}^{n} a_j \delta_{\mathbf{y}_j}, \mathbf{y}_j \in B_{\frac{(n-1)\pi}{6\Omega},\infty}(\mathbf{0})$ and the associated measurement \mathbf{Y} in (2.2), if

$$\min_{p\neq j}||\mathbf{y}_j-\mathbf{y}_p||_1\geq \mathcal{D}_{2,num},$$

then there does not exist any σ -admissible measure with less than n supports for Y.

The above resolution limit is termed "computational resolution limit" to distinguish it from the classic Rayleigh limit. Compared to the Rayleigh limit, the definition of the computational resolution limit is more rigorous from the mathematical perspective. It is related to the noise, by which it is more applicable for modern imaging techniques. In [42–44], the authors defined similar computational resolution limits and present rigorous estimations for them. Here by the following theorem, we derive a nearly optimal estimate to the $\mathcal{D}_{2,num}$, which substantially improves the estimate in [42] for the two-dimensional case.

Theorem 2.1. Let the measurement **Y** in (2.2) be generated by a n-sparse measure $\mu = \sum_{j=1}^{n} a_j \delta_{\mathbf{y}_j}, \mathbf{y}_j \in B_{\frac{(n-1)\pi}{6\Omega},\infty}(\mathbf{0})$. Let $n \geq 2$ and assume that the following separation condition is satisfied

$$\min_{p \neq j, 1 \leq p, j \leq n} \left| \left| \mathbf{y}_p - \mathbf{y}_j \right| \right|_1 \geq \frac{16.6\pi(n-1)}{\Omega} \left(\frac{\sigma}{m_{\min}} \right)^{\frac{1}{2n-2}}. \tag{2.3}$$

Then there does not exist any σ -admissible measures of **Y** with less than n supports.

Theorem 2.1 reveals that when $\min_{p \neq j, 1 \leq p, j \leq n} \left| \left| \mathbf{y}_p - \mathbf{y}_j \right| \right|_1 \geq \frac{16.6\pi(n-1)}{\Omega} \left(\frac{\sigma}{m_{\min}} \right)^{\frac{1}{2n-2}}$, recovering exactly the source number n is possible. Compared with the Rayleigh limit $\frac{c_2\pi}{\Omega}$, where c_2 is a constant, Theorem 2.1 also indicates that resolving the source number in the sub-Rayleigh regime is theoretically possible if the SNR is sufficiently large.

Moreover, the estimate in Theorem 2.1 substantially improves the result in [42], where the upper bound estimation for the two-dimensional computational resolution limit is

$$\frac{Cn(n-1)}{\Omega} \left(\frac{\sigma}{m_{\min}}\right)^{\frac{1}{2n-2}}$$

with C being an explicit constant. By the techniques of this paper, we also pave the way for estimating the resolution limit for higher dimensions. It is indicated that we can demonstrate that the corresponding resolution limit in the k-dimensional super-resolution problem can be bounded above by

$$\frac{C_{num}(k)(n-1)}{\Omega}\left(\frac{\sigma}{m_{\min}}\right)^{\frac{1}{2n-2}},$$

where $C_{num}(k)$ is a constant determined by the space dimensionality. This substantially improves the result in [42] that the computational resolution limit is estimated to be bounded above by

$$\frac{4.4\pi e \, (\pi/2)^{k-1} (n(n-1)/\pi)^{\xi(k-1)}}{\Omega} \left(\frac{\sigma}{m_{\min}}\right)^{\frac{1}{2n-2}},$$

where $\xi(k) = \sum_{j=1}^k \frac{1}{j}$, $k \ge 1$. By these new estimates, we get rid of the exponential dependence of the index n on the dimensionality k.

On the other hand, it is already known from [42] that the computational resolution limit for the number detection in the k-dimensional super-resolution problem is bounded below by $\frac{C_1}{\Omega} \left(\frac{\sigma}{m_{\min}} \right)^{\frac{1}{2n-2}}$ for some constant C_1 . Thus the $\mathcal{D}_{2,num}$ is bounded by

$$\frac{C_1}{\Omega} \left(\frac{\sigma}{m_{\min}} \right)^{\frac{1}{2n-2}} \le \mathcal{D}_{2,num} \le \frac{C_2 n}{\Omega} \left(\frac{\sigma}{m_{\min}} \right)^{\frac{1}{2n-2}}.$$
 (2.4)

This estimate is nearly optimal.

The above estimates further indicate a phase transition phenomenon in the two-dimensional number detection problem. Specifically, by (2.4) we expect the presence of a line of slope 2n-2 in the parameter space $\log(SRF) - \log(SNR)$ above which the source number can be correctly detected in each realization. This phenomenon is confirmed exactly by the number detection algorithm (**Algorithm 2**) later in Section 4.5 and illustrated in Figure 4.2.

2.3. COMPUTATIONAL RESOLUTION LIMIT FOR LOCATION RECOVERY IN THE TWO-DIMENSIONAL SUPER-RESOLUTION PROBLEM

We next present our results on the resolution limit for the location recovery problem in twodimensions. We first introduce the following concept of δ -neighborhood of discrete measures.

Define

$$B_{\delta,1}(\mathbf{x}) := \left\{ \mathbf{y} \mid \mathbf{y} \in \mathbb{R}^2, ||\mathbf{y} - \mathbf{x}||_1 < \delta \right\}.$$

Definition 2.3. Let $\mu = \sum_{j=1}^{n} a_j \delta_{\mathbf{y}_j}$ be a n-sparse discrete measure in \mathbb{R}^2 and let $\delta > 0$ be such that the n balls $B_{\delta,1}(\mathbf{y}_j)$, $1 \le j \le n$ are pairwise disjoint. We say that $\hat{\mu} = \sum_{j=1}^{n} \hat{a}_j \delta_{\hat{\mathbf{y}}_j}$ is within δ -neighborhood of μ if each $\hat{\mathbf{y}}_i$ is contained in one and only one of the n balls $B_{\delta,1}(\mathbf{y}_i)$, $1 \le j \le n$.

According to the above definition, a measure $\hat{\mu}$ in a δ -neighborhood of μ preserves the inner structure of the collection of point sources. For a stable location (or support of measure) recovery algorithm, the output should be a measure in some δ -neighborhood of the underlying sources. Moreover, δ should tend to zero as the noise level σ tends to zero. We now introduce the computational resolution limit for the support recovery problem. For ease of exposition, we only consider measures supported in $B_{\frac{(2n-1)\pi}{12\Omega},\infty}(\mathbf{0})$, where n is the source number.

Definition 2.4. The computational resolution limit in the two-dimensional location recovery problem is defined as the smallest non-negative number $\mathcal{D}_{2,supp}$ so that for any n-sparse measure $\mu = \sum_{j=1}^n a_j \delta_{\mathbf{y}_j}, \mathbf{y}_j \in B^k_{\frac{(2n-1)\pi}{12\Omega},\infty}(\mathbf{0})$ and the associated measurement \mathbf{Y} in (2.2), if

$$\min_{p\neq j, 1\leq p, j\leq n} \left| \left| \mathbf{y}_p - \mathbf{y}_j \right| \right|_1 \geq \mathcal{D}_{2,supp},$$

then there exists $\delta > 0$ such that any σ -admissible measure of \mathbf{Y} with n supports in $B_{\frac{(2n-1)\pi}{12\Omega}}(\mathbf{0})$ is within δ -neighbourhood of μ .

We have the following estimate for the upper bound of $\mathcal{D}_{2,supp}$.

Theorem 2.2. Let $n \ge 2$. Let the measurement \mathbf{Y} in (2.2) be generated by a n-sparse measure $\mu = \sum_{j=1}^{n} a_j \delta_{\mathbf{y}_j}, \mathbf{y}_j \in B_{\frac{(2n-1)\pi}{22O},\infty}(\mathbf{0})$ in the two-dimensional space. Assume that

$$D_{\min} := \min_{p \neq j} \left| \left| \mathbf{y}_p - \mathbf{y}_j \right| \right|_1 \ge \frac{15.3\pi (n - \frac{1}{2})}{\Omega} \left(\frac{\sigma}{m_{\min}} \right)^{\frac{1}{2n - 1}}.$$
 (2.5)

If $\hat{\mu} = \sum_{j=1}^{n} \hat{a}_{j} \delta_{\hat{\mathbf{y}}_{j}}$ supported on $B_{\frac{(2n-1)\pi}{12\Omega},\infty}(\mathbf{0})$ is a σ -admissible measure of \mathbf{Y} , then $\hat{\mu}$ is in a $\frac{D_{\min}}{2}$ -neighborhood of μ . Moreover, after reordering the $\hat{\mathbf{y}}_{i}$'s, we have

$$\left\| \left| \hat{\mathbf{y}}_j - \mathbf{y}_j \right| \right\|_1 \le \frac{C(n)}{\Omega} SRF^{2n-2} \frac{\sigma}{m_{\min}}, \quad 1 \le j \le n, \tag{2.6}$$

where $SRF := \frac{\pi}{D_{\min}\Omega}$ is the super-resolution factor and

$$C(n) = \frac{(1+\sqrt{3})^{2n-1}2^{5n-1}(2n-1)^{2n-1}\pi}{3^{2n-0.5}}.$$

Theorem 2.1 demonstrates that when $\min_{p \neq j, 1 \leq p, j \leq n} \left| \left| \mathbf{y}_p - \mathbf{y}_j \right| \right|_1 \geq \frac{15.3\pi(n-1)}{\Omega} \left(\frac{\sigma}{m_{\min}} \right)^{\frac{1}{2n-2}}$, it is possible to recover stably the source locations. For sufficiently large SNR, the limit in Theorem 2.1 is less than the Rayleigh limit. This indicates that super-resolution is possible for two-dimensional imaging problems. Also, the estimate here is better than the one obtained in [42], which is

$$\frac{Cn(n-1)}{\Omega} \left(\frac{\sigma}{m_{\min}}\right)^{\frac{1}{2n-1}},$$

with an explicit constant C. By the techniques of this paper, we also pave the way for estimating the resolution limit of location recovery in higher dimensional super-resolution problems. In fact, the corresponding resolution limit in the k-dimensional super-resolution problem can be bounded above by

$$\frac{C_{supp}(k)(n-1)}{\Omega} \left(\frac{\sigma}{m_{\min}}\right)^{\frac{1}{2n-1}},$$

where $C_{supp}(k)$ is a constant depending on the space dimensionality. This substantially improves the estimate,

$$\frac{5.88\pi e4^{k-1}((n+2)(n-1)/2)^{\xi(k-1)}}{\Omega} \left(\frac{\sigma}{m_{\min}}\right)^{\frac{1}{2n-1}}, \quad \xi(k) = \sum_{j=1}^{k} \frac{1}{j}, \ k \ge 1,$$

derived in [42]. Again, one can get rid of the exponential dependence of the index of n on the dimensionality k by using these new estimates.

It has been already shown in [42] that the computational resolution limit for the location recovery in the k-dimensional super-resolution problem is bounded below by $\frac{C_3}{\Omega} \left(\frac{\sigma}{m_{\min}} \right)^{\frac{1}{2n-1}}$ for some constant C_3 . Thus the $\mathcal{D}_{2,supp}$ is bounded by

$$\frac{C_3}{\Omega} \left(\frac{\sigma}{m_{\min}} \right)^{\frac{1}{2n-1}} \le \mathcal{D}_{2,supp} \le \frac{C_4 n}{\Omega} \left(\frac{\sigma}{m_{\min}} \right)^{\frac{1}{2n-1}}.$$
 (2.7)

This estimate is nearly optimal.

On the other hand, (2.7) indicates a phase transition in the location recovery problem. From (2.7) we expect that there exists a line of slope 2n-1 in the parameter space of $\log SRF - \log SNR$ such that the location recovery is stable in every point above the line. This is confirmed by **Algorithm 4** in Section 5.4.2 and illustrated in Figure 5.2.

2.4. STABILITY OF A SPARSITY-PROMOTING ALGORITHM

Sparsity-promoting algorithms are popular methods in imaging processing and many other fields. By the results for resolution limit, we can derive a stability result for a l_0 -minimization in the two-dimensional super-resolution problems. We consider the following l_0 -minimization problem:

$$\min_{\rho \in \mathcal{O}} ||\rho||_0 \quad \text{subject to} \quad |\mathscr{F}\rho(\boldsymbol{\omega}) - \mathbf{Y}(\boldsymbol{\omega})| < \sigma, \quad \boldsymbol{\omega} \in [0, \Omega]^2, \tag{2.8}$$

where $||\rho||_0$ is the number of Dirac masses representing the discrete measure ρ . As a corollary of Theorems 2.1 and 2.2, we have the following stability result.

Theorem 2.3. Let $n \ge 2$ and $\sigma \le m_{\min}$. Let the measurement **Y** in (2.2) be generated by a n-sparse measure $\mu = \sum_{j=1}^{n} a_j \delta_{\mathbf{y}_j}, \mathbf{y}_j \in B_{\frac{(2n-1)\pi}{120},\infty}(\mathbf{0})$ in the two-dimensional space. Assume that

$$D_{\min} := \min_{p \neq j} \left| \left| \mathbf{y}_p - \mathbf{y}_j \right| \right|_1 \ge \frac{15.3\pi (n - \frac{1}{2})}{\Omega} \left(\frac{\sigma}{m_{\min}} \right)^{\frac{1}{2n - 1}}.$$
 (2.9)

Let $\mathscr O$ in the minimization problem (2.8) be $B_{\frac{(n-1)\pi}{6\Omega},\infty}(\mathbf 0)$, then the solution to (2.8) contains exactly n point sources. For any solution $\hat{\mu} = \sum_{j=1}^n \hat{a}_j \delta_{\hat{\mathbf y}_j}$, it is in a $\frac{D_{\min}}{2}$ -neighborhood of μ . Moreover, after reordering the $\hat{\mathbf y}_i$'s, we have

$$\left\| \hat{\mathbf{y}}_j - \mathbf{y}_j \right\|_1 \le \frac{C(n)}{\Omega} SRF^{2n-2} \frac{\sigma}{m_{\min}}, \quad 1 \le j \le n, \tag{2.10}$$

where $SRF := \frac{\pi}{D_{\min}\Omega}$ and

$$C(n) = \frac{(1+\sqrt{3})^{2n-1}2^{5n-1}(2n-1)^{2n-1}\pi}{3^{2n-0.5}}.$$

Theorem 2.3 reveals that sparsity promoting over admissible solutions could resolve the source locations to the resolution limit level. It provides an insight that theoretically sparsity-promoting algorithms would have excellent performance on the two-dimensional super-resolution problems. Especially, under the separation condition (2.9), any tractable sparsity-promoting algorithms (such as total variation minimization algorithms [11]) rendering the sparsest solution could stably reconstruct all the source locations.

3. Proofs of the main results

The idea for proving the main results of the paper is to use some new techniques to reduce the two-dimensional problem to a one-dimensional case. The reduction techniques are mainly based on the three crucial observations in the following subsection. The estimation methods for the one-dimensional super-resolution problem are based on a nonlinear approximation theory in Vandermonde space, which we present in Section 6.

3.1. Three crucial observations

We here introduce three crucial observations that reduce the two-dimensional super-resolution problem to its one-dimensional analog, by which we are able to derive the resolution limit theory of this paper. Our observations also pave the way for extending the resolution estimates to higher dimensions. Moreover, they inspire a new direction for the DOA algorithms; see Sections 4 and 5.

Translation invariant:

By the translation invariant we mean that if a measure $\hat{\mu} = \sum_{j=1}^q \hat{a}_j \delta_{\hat{\mathbf{y}}_j}$ is a σ -admissible measure for the measurement \mathbf{Y} , then $\hat{\mu} = \sum_{j=1}^q \hat{a}_j \delta_{\hat{\mathbf{y}}_j + \mathbf{v}}$ is a σ -admissible measure for measurement $e^{i\mathbf{v}^\top \boldsymbol{\omega}} \mathbf{Y}(\boldsymbol{\omega})$ for any vector $\mathbf{v} \in \mathbb{R}^2$. More precisely, we have

$$\left| \sum_{j=1}^{q} \hat{a}_{j} e^{i(\hat{\mathbf{y}}_{j} + \mathbf{v})^{\top} \boldsymbol{\omega}} - e^{i\mathbf{v}^{\top} \boldsymbol{\omega}} \mathbf{Y}(\boldsymbol{\omega}) \right| = \left| \sum_{j=1}^{q} \hat{a}_{j} e^{i\hat{\mathbf{y}}_{j}^{\top} \boldsymbol{\omega}} - \mathbf{Y}(\boldsymbol{\omega}) \right| < \sigma, \quad \boldsymbol{\omega} \in [0, \Omega]^{2}.$$
(3.1)

In addition, if for certain $\delta \geq 0$,

$$\left| \sum_{j=1}^{q} \hat{a}_{j} e^{i\hat{\mathbf{y}}_{j}^{\mathsf{T}} \boldsymbol{\omega}} - \sum_{j=1}^{n} a_{j} e^{i\mathbf{y}_{j}^{\mathsf{T}} \boldsymbol{\omega}} \right| < \delta, \quad \boldsymbol{\omega} \in [0, \Omega]^{2}, \tag{3.2}$$

then for any vector $\mathbf{v} \in \mathbb{R}^2$,

$$\left| \sum_{j=1}^{q} \hat{a}_j e^{i(\hat{\mathbf{y}}_j + \mathbf{v})^{\top} \boldsymbol{\omega}} - \sum_{j=1}^{n} a_j e^{i(\mathbf{y}_j + \mathbf{v})^{\top} \boldsymbol{\omega}} \right| < \delta, \quad \boldsymbol{\omega} \in [0, \Omega]^2.$$

Combination of coordinates:

The second observation is that if we suppose that (3.2) is satisfied, we have a similar estimate for the summation of combinations of $e^{i\tau\hat{\mathbf{y}}_{j,1}}$, $e^{i\tau\hat{\mathbf{y}}_{j,2}}$ and $e^{i\tau\mathbf{y}_{j,1}}$, $e^{i\tau\mathbf{y}_{j,2}}$ for certain τ . Specifically, we have the following lemma.

Lemma 3.1. For any integer $t \ge 0$ and $\tau \le \frac{\Omega}{t}$, the measurement constraint (3.2) implies

$$\left| \sum_{j=1}^q \hat{a}_j (e^{ir_1} e^{i\tau \hat{\mathbf{y}}_{j,1}} + e^{ir_2} e^{i\tau \hat{\mathbf{y}}_{j,2}})^t - \sum_{j=1}^n a_j (e^{ir_1} e^{i\tau \mathbf{y}_{j,1}} + e^{ir_2} e^{i\tau \mathbf{y}_{j,2}})^t \right| < 2^t \delta, \quad r_1, r_2 \in \mathbb{R}.$$

Proof. Let $\hat{d}_j = e^{ir_1}e^{i\tau\hat{y}_{j,1}} + e^{ir_2}e^{i\tau\hat{y}_{j,2}}$ and $d_j = e^{ir_1}e^{i\tau y_{j,1}} + e^{ir_2}e^{i\tau y_{j,2}}$. We have

$$\begin{split} & \left| \sum_{j=1}^{q} \hat{a}_{j} \hat{d}_{j}^{t} - \sum_{j=1}^{n} a_{j} d_{j}^{t} \right| = \left| \sum_{j=1}^{q} \hat{a}_{j} (e^{ir_{1}} e^{i\tau \hat{\mathbf{y}}_{j,1}} + e^{ir_{2}} e^{i\tau \hat{\mathbf{y}}_{j,2}})^{t} - \sum_{j=1}^{n} a_{j} (e^{ir_{1}} e^{i\tau \mathbf{y}_{j,1}} + e^{ir_{2}} e^{i\tau \mathbf{y}_{j,2}})^{t} \right| \\ & = \left| \sum_{t_{1} + t_{2} = t, 0 \leq t_{1}, t_{2} \leq t} \binom{t}{t_{1}} \left(\sum_{j=1}^{q} \hat{a}_{j} e^{ir_{1}t_{1}} e^{ir_{2}t_{2}} e^{i\tau \hat{\mathbf{y}}_{j,1}t_{1}} e^{i\tau \hat{\mathbf{y}}_{j,2}t_{2}} - \sum_{j=1}^{n} a_{j} e^{ir_{1}t_{1}} e^{ir_{2}t_{2}} e^{i\tau \mathbf{y}_{j,1}t_{1}} e^{i\tau \mathbf{y}_{j,2}t_{2}} \right) \right| \\ & \leq \sum_{t_{1} + t_{2} = t, 0 \leq t_{1}, t_{2} \leq t} \binom{t}{t_{1}} \left| \sum_{j=1}^{q} \hat{a}_{j} e^{i\tau \hat{\mathbf{y}}_{j,1}t_{1}} e^{i\tau \hat{\mathbf{y}}_{j,2}t_{2}} - \sum_{j=1}^{n} a_{j} e^{i\tau \mathbf{y}_{j,1}t_{1}} e^{i\tau \mathbf{y}_{j,2}t_{2}} \right| \\ & = \sum_{t_{1} + t_{2} = t, 0 \leq t_{1}, t_{2} \leq t} \binom{t}{t_{1}} \left| \sum_{j=1}^{q} \hat{a}_{j} e^{i(t_{1}\tau, t_{2}\tau)\hat{\mathbf{y}}_{j}} - \sum_{j=1}^{n} a_{j} e^{i(t_{1}\tau, t_{2}\tau)\mathbf{y}_{j}} \right| \\ & < \sum_{t_{1} + t_{2} = t, 0 \leq t_{1}, t_{2} \leq t} \binom{t}{t_{1}} \delta \quad \left(\text{by } \tau \leq \frac{\Omega}{t} \text{ and (3.2)} \right) \\ & = 2^{t} \delta. \end{split}$$

This is the key observation of the paper. It reduces the two-dimensional super-resolution problem to nearly a one-dimensional super-resolution one. Since it is about the difference between summation of combinations of $e^{i\tau\hat{\mathbf{y}}_{j,1}}, e^{i\tau\hat{\mathbf{y}}_{j,2}}$ and $e^{i\tau\mathbf{y}_{j,1}}, e^{i\tau\mathbf{y}_{j,2}}$, we refer to this observation as combination of coordinates and call the elements $e^{i\tau\mathbf{y}_{j,1}} + e^{i\tau\mathbf{y}_{j,2}}$ coordinate-combined elements. This coordinate-combination technique will be used in deriving new algorithms for the DOA problem in Sections 4 and 5.

Compared to the projection techniques in [12, 42] which utilize the measurement constraint only in several one-dimensional spaces to derive stability results, our formulation utilizes more measurement constraints and consequently yields better estimates.

Preservation of the separation distance for the coordinate-combined elements:

The last observation is that, for θ_j 's in $[0,\frac{2\pi}{3}]^2$, the coordinate-combined elements $e^{i\theta_{j,1}}+e^{i\theta_{j,2}}$ still preserve the separation distance between the θ_j 's. This is revealed by Lemma 3.2. Note that the projection trick in [12,42] and many conventional two-dimensional DOA algorithms do not preserve the separation distance between the original source. This causes many issues in the reconstruction and resolution estimation. Lemma 3.2 is the main result of this paper by which we could overcome the above issues and hence find a new way to solve two-dimensional DOA problems.

Lemma 3.2. For two different vectors $\boldsymbol{\theta}_{j} \in [0, \frac{2\pi}{3}]^{2}, j = 1, 2 \text{ with } \frac{\pi}{3} \leq \boldsymbol{\theta}_{j,2} - \boldsymbol{\theta}_{j,1} \leq \frac{2}{3}\pi, j = 1, 2, \text{ if } \|\boldsymbol{\theta}_{1} - \boldsymbol{\theta}_{2}\|_{1} \geq \Delta, \text{ then } \|e^{i\boldsymbol{\theta}_{1,1}} + e^{i\boldsymbol{\theta}_{1,2}} - (e^{i\boldsymbol{\theta}_{2,1}} + e^{i\boldsymbol{\theta}_{2,2}})\| \geq \frac{3}{2\pi}\Delta.$

Proof. Note that $0 \le \theta_{j,1} < \theta_{j,2} \le \frac{2\pi}{3}$, j = 1,2. We prove the lemma by considering the following two cases.

Case 1: $0 \le \theta_{1,1} \le \theta_{2,1} < \theta_{2,2} \le \theta_{1,2} \le \frac{2\pi}{3}$. In this case,

$$\left| e^{i\boldsymbol{\theta}_{1,1}} + e^{i\boldsymbol{\theta}_{1,2}} - (e^{i\boldsymbol{\theta}_{2,1}} + e^{i\boldsymbol{\theta}_{2,2}}) \right| \ge \left| e^{i\boldsymbol{\theta}_{2,1}} + e^{i\boldsymbol{\theta}_{2,2}} \right| - \left| e^{i\boldsymbol{\theta}_{1,1}} + e^{i\boldsymbol{\theta}_{1,2}} \right|$$

$$= 2\left(\cos(\frac{\phi_2}{2}) - \cos(\frac{\phi_1}{2})\right),$$

where $\phi_j = \boldsymbol{\theta}_{j,2} - \boldsymbol{\theta}_{j,1}$, j = 1,2. By the assumption made in the lemma, we have $\Delta \le \phi_1 - \phi_2 \le \frac{\pi}{3}$. Note also that $\frac{\pi}{6} \le \frac{\phi_1 + \phi_2}{4} \le \frac{\pi}{3}$. Thus

$$2\Big(\cos(\frac{\phi_2}{2}) - \cos(\frac{\phi_1}{2})\Big) = 4\sin(\frac{\phi_1 + \phi_2}{4})\sin(\frac{\phi_1 - \phi_2}{4}) \ge 4\sin(\frac{\pi}{6})\sin(\frac{\Delta}{4}) \ge \frac{3\Delta}{2\pi},$$

where the last inequality uses $\sin(\frac{\Delta}{4}) \ge \frac{3}{\pi} \frac{\Delta}{4}$ for $0 < \frac{\Delta}{4} \le \frac{\pi}{12}$. **Case 2:** $0 \le \theta_{1,1} \le \theta_{2,1} \le \theta_{1,2} \le \theta_{2,2} \le \frac{2\pi}{3}$.

The idea is to calculate the angle between $e^{i\theta_{1,1}} + e^{i\theta_{1,2}}$ and $e^{i\theta_{2,1}} + e^{i\theta_{2,2}}$. By simple analysis of the angle relations between $e^{i\theta_{1,1}}$, $e^{i\theta_{1,2}}$, $e^{i\theta_{2,1}}$, $e^{i\theta_{2,2}}$, we obtain that the angle between $e^{i\theta_{1,1}}$ + $e^{i\boldsymbol{\theta}_{1,2}}$ and $e^{i\boldsymbol{\theta}_{2,1}} + e^{i\boldsymbol{\theta}_{2,2}}$ is $\frac{\boldsymbol{\theta}_{2,1} - \boldsymbol{\theta}_{1,1} + \boldsymbol{\theta}_{2,2} - \boldsymbol{\theta}_{1,2}}{2}$, which is larger than $\frac{\Delta}{2}$. Thus

$$\left| e^{i\boldsymbol{\theta}_{1,1}} + e^{i\boldsymbol{\theta}_{1,2}} - (e^{i\boldsymbol{\theta}_{2,1}} + e^{i\boldsymbol{\theta}_{2,2}}) \right| \ge \max\left(\left| e^{i\boldsymbol{\theta}_{1,1}} + e^{i\boldsymbol{\theta}_{1,2}} \right|, \left| e^{i\boldsymbol{\theta}_{2,1}} + e^{i\boldsymbol{\theta}_{2,2}} \right| \right) \sin(\frac{\Delta}{2}).$$

Since $\frac{\pi}{3} \le \theta_{j,2} - \theta_{j,1} \le \frac{2}{3}\pi$, j = 1, 2, we have

$$\max(\left|e^{i\theta_{1,1}} + e^{i\theta_{1,2}}\right|, \left|e^{i\theta_{2,1}} + e^{i\theta_{2,2}}\right|) \ge 1.$$

Therefore,

$$\left| e^{i\boldsymbol{\theta}_{1,1}} + e^{i\boldsymbol{\theta}_{1,2}} - (e^{i\boldsymbol{\theta}_{2,1}} + e^{i\boldsymbol{\theta}_{2,2}}) \right| \ge \sin(\frac{\Delta}{2}) \ge \frac{3\Delta}{2\pi},$$

where the last inequality uses $\sin(\frac{\Delta}{2}) \ge \frac{3}{\pi} \frac{\Delta}{2}$ for $0 < \frac{\Delta}{2} \le \frac{\pi}{6}$.

3.2. Proof of Theorem 2.1

Proof. The proof of this theorem is by contradiction. Suppose that there exists a measure $\hat{\mu} = \sum_{i=1}^{q} \hat{a}_{i} \delta_{\hat{y}_{i}}$ with q < n which is a σ -admissible measure of **Y**. Then, by the measurement constraint (2.2) and $|\mathbf{W}(\boldsymbol{\omega})| < \sigma$, we have

$$\left| \sum_{j=1}^{q} \hat{a}_{j} e^{i\hat{\mathbf{y}}_{j}^{\mathsf{T}} \boldsymbol{\omega}} - \sum_{j=1}^{n} a_{j} e^{i\mathbf{y}_{j}^{\mathsf{T}} \boldsymbol{\omega}} \right| < 2\sigma, \quad \boldsymbol{\omega} \in [0, \Omega]^{2}.$$
(3.3)

Since $\mathbf{y}_j \in [-\lambda, \lambda]^2$ with $\lambda = \frac{(n-1)\pi}{6\Omega}$, by letting $\mathbf{v} = (0, 6\lambda)^\top$, we obtain

$$\mathbf{y}_{j} + \mathbf{v} \in [-\lambda, \lambda] \times [5\lambda, 7\lambda]. \tag{3.4}$$

On the other hand, by (3.3) we also get

$$\left| \sum_{j=1}^{q} \hat{a}_{j} e^{i(\hat{\mathbf{y}}_{j} + \mathbf{v})^{\top} \boldsymbol{\omega}} - \sum_{j=1}^{n} a_{j} e^{i(\mathbf{y}_{j} + \mathbf{v})^{\top} \boldsymbol{\omega}} \right| < 2\sigma, \quad \boldsymbol{\omega} \in [0, \Omega]^{2}.$$

Thus with a slight abuse of notation, we still denote those $\hat{\mathbf{y}}_j + \mathbf{v}$ and $\mathbf{y}_j + \mathbf{v}$ by $\hat{\mathbf{y}}_j$, \mathbf{y}_j respectively and consider them in the rest of the proof. Note that we have

$$\mathbf{y}_j \in [-\lambda, \lambda] \times [5\lambda, 7\lambda], \quad j = 1, \dots, n.$$

Let $\tau = \frac{\Omega}{2(n-1)}$, together with $\lambda = \frac{(n-1)\pi}{6\Omega}$, we have $\tau \mathbf{y}_j \in [-\frac{\pi}{12}, \frac{\pi}{12}] \times [\frac{5\pi}{12}, \frac{7\pi}{12}]$. This yields

$$-\frac{\pi}{12} \le \tau \mathbf{y}_{j,1} \le \frac{\pi}{12}, \quad \frac{5\pi}{12} \le \tau \mathbf{y}_{j,2} \le \frac{7\pi}{12}, \quad \frac{\pi}{3} \le \tau \mathbf{y}_{j,2} - \tau \mathbf{y}_{j,1} \le \frac{2\pi}{3}. \tag{3.5}$$

On the other hand, let $\hat{d}_j = e^{i\tau\hat{\mathbf{y}}_{j,1}} + e^{i\tau\hat{\mathbf{y}}_{j,2}}$ and $d_j = e^{i\tau\mathbf{y}_{j,1}} + e^{i\tau\mathbf{y}_{j,2}}$. By Lemma 3.1 and (3.3) we have that

$$\left| \sum_{j=1}^{q} \hat{a}_{j} \hat{d}_{j}^{t} - \sum_{j=1}^{n} a_{j} d_{j}^{t} \right| < 2^{t+1} \sigma, \quad t = 0, 1, \dots, 2n - 2.$$
 (3.6)

Let

$$\mathbf{b} = \left(\sum_{i=1}^{q} \hat{a}_{j} \hat{d}_{j}^{0} - \sum_{i=1}^{n} a_{j} d_{j}^{0}, \sum_{i=1}^{q} \hat{a}_{j} \hat{d}_{j}^{1} - \sum_{i=1}^{n} a_{j} d_{j}^{1}, \cdots, \sum_{i=1}^{q} \hat{a}_{j} \hat{d}_{j}^{2n-2} - \sum_{i=1}^{n} a_{j} d_{j}^{2n-2}\right)^{\top}.$$

Since (3.5) holds, Lemma 3.2 yields

$$d_{\min} := \min_{p \neq q} \left| d_p - d_q \right| \ge \frac{3}{2\pi} \min_{p \neq q} \tau \left| \left| \mathbf{y}_p - \mathbf{y}_q \right| \right|_1 > 12.4 \left(\frac{\sigma}{m_{\min}} \right)^{\frac{1}{2n-2}} > 2\sqrt{6(1+\sqrt{3})} \left(\frac{4}{\sqrt{3}} \frac{\sigma}{m_{\min}} \right)^{\frac{1}{2n-2}},$$

where the second last inequality is due to the separation condition (2.3). On the other hand, we have $|\hat{d}_p| \le 2$, $p = 1, \dots, q$ and $|d_j| \le \sqrt{3}$, $j = 1, \dots, n$ since (3.5) holds. Thus we can apply Theorem 6.2 and get

$$||\mathbf{b}||_2 \ge \frac{m_{\min}(d_{\min})^{2n-2}}{(2(1+2)(1+\sqrt{3}))^{(n-1)}} > \frac{4^n \sigma}{\sqrt{3}}.$$

However, (3.6) implies that $||\mathbf{b}||_2 < \frac{4^n \sigma}{\sqrt{3}}$, which is a contradiction. This proves the theorem. \square

3.3. Proof of Theorem 2.2

Proof. Note that \mathbf{y}_j , $\mathbf{\hat{y}}_j$'s are in $[-\lambda,\lambda]^2$ with $\lambda = \frac{(2n-1)\pi}{12\Omega}$ and $\hat{\mu} = \sum_{j=1}^n \hat{a}_j \delta_{\mathbf{\hat{y}}_j}$ is a σ -admissible measure of \mathbf{Y} . Let $\tau = \frac{\Omega}{2n-1}$. Similarly to the proof in the above section, we can construct $\mathbf{x}_j = \mathbf{y}_j + \mathbf{v}$, $\mathbf{\hat{x}}_j = \mathbf{\hat{y}}_j + \mathbf{v}$ so that $\tau \mathbf{\hat{x}}_j$, $\tau \mathbf{x}_j \in [-\frac{\pi}{12}, \frac{\pi}{12}] \times [\frac{5\pi}{12}, \frac{7\pi}{12}]$ and

$$\left| \sum_{j=1}^{n} \hat{a}_{j} e^{i\hat{\mathbf{x}}_{j}^{\top} \boldsymbol{\omega}} - \sum_{j=1}^{n} a_{j} e^{i\mathbf{x}_{j}^{\top} \boldsymbol{\omega}} \right| < 2\sigma, \quad \boldsymbol{\omega} \in [0, \Omega]^{2}.$$
(3.7)

Thus we have

$$-\frac{\pi}{12} \le \tau \mathbf{x}_{j,1} \le \frac{\pi}{12}, \quad \frac{5\pi}{12} \le \tau \mathbf{x}_{j,2} \le \frac{7\pi}{12}, \quad \frac{\pi}{3} \le \tau \mathbf{x}_{j,2} - \tau \mathbf{x}_{j,1} \le \frac{2\pi}{3}, \tag{3.8}$$

$$-\frac{\pi}{12} \le \tau \hat{\mathbf{x}}_{j,1} \le \frac{\pi}{12}, \quad \frac{5\pi}{12} \le \tau \hat{\mathbf{x}}_{j,2} \le \frac{7\pi}{12}, \quad \frac{\pi}{3} \le \tau \hat{\mathbf{x}}_{j,2} - \tau \hat{\mathbf{x}}_{j,1} \le \frac{2\pi}{3}. \tag{3.9}$$

Moreover, it follows that

$$-\frac{\pi}{12} \le \tau \mathbf{x}_{j,1} \le \frac{\pi}{12}, \quad \frac{-7\pi}{12} \le \tau \mathbf{x}_{j,2} - \pi \le \frac{-5\pi}{12}, \quad \frac{\pi}{3} \le \tau \mathbf{x}_{j,1} - (\tau \mathbf{x}_{j,2} - \pi) \le \frac{2\pi}{3}, \tag{3.10}$$

$$-\frac{\pi}{12} \le \tau \hat{\mathbf{x}}_{j,1} \le \frac{\pi}{12}, \quad \frac{-7\pi}{12} \le \tau \hat{\mathbf{x}}_{j,2} - \pi \le \frac{-5\pi}{12}, \quad \frac{\pi}{3} \le \tau \hat{\mathbf{x}}_{j,1} - (\tau \hat{\mathbf{x}}_{j,2} - \pi) \le \frac{2\pi}{3}. \tag{3.11}$$

Let $\hat{d}_j = e^{i\tau \hat{\mathbf{x}}_{j,1}} + e^{i\tau \hat{\mathbf{x}}_{j,2}}$, $d_j = e^{i\tau \mathbf{x}_{j,1}} + e^{i\tau \mathbf{x}_{j,2}}$ and $\hat{g}_j = e^{i\tau \hat{\mathbf{x}}_{j,1}} + e^{i(\tau \hat{\mathbf{x}}_{j,2} - \pi)}$, $g_j = e^{i\tau \mathbf{x}_{j,1}} + e^{i(\tau \mathbf{x}_{j,2} - \pi)}$. By (3.7) and Lemma 3.1, we arrive at

$$\left| \sum_{j=1}^{n} \hat{a}_{j} \hat{d}_{j}^{t} - \sum_{j=1}^{n} a_{j} d_{j}^{t} \right| < 2^{t+1} \sigma, \quad t = 0, 1, \dots, 2n - 1,$$
 (3.12)

$$\left| \sum_{j=1}^{n} \hat{a}_{j} \hat{g}_{j}^{t} - \sum_{j=1}^{n} a_{j} g_{j}^{t} \right| < 2^{t+1} \sigma, \quad t = 0, 1, \dots, 2n - 1.$$
 (3.13)

Let

$$\mathbf{d} = \left(\sum_{j=1}^{n} \hat{a}_{j} \hat{d}_{j}^{0} - \sum_{j=1}^{n} a_{j} d_{j}^{0}, \quad \sum_{j=1}^{n} \hat{a}_{j} \hat{d}_{j}^{1} - \sum_{j=1}^{n} a_{j} d_{j}^{1}, \quad \cdots, \quad \sum_{j=1}^{n} \hat{a}_{j} \hat{d}_{j}^{2n-1} - \sum_{j=1}^{n} a_{j} d_{j}^{2n-1}\right)^{\mathsf{T}},$$

and

$$\mathbf{g} = \left(\sum_{j=1}^{n} \hat{a}_{j} \hat{g}_{j}^{0} - \sum_{j=1}^{n} a_{j} g_{j}^{0}, \quad \sum_{j=1}^{n} \hat{a}_{j} \hat{g}_{j}^{1} - \sum_{j=1}^{n} a_{j} g_{j}^{1}, \quad \cdots, \quad \sum_{j=1}^{n} \hat{a}_{j} \hat{g}_{j}^{2n-1} - \sum_{j=1}^{n} a_{j} g_{j}^{2n-1}\right)^{\mathsf{T}}.$$

Equations (3.12) and (3.13) imply respectively

$$||\mathbf{d}||_2 < \frac{2^{2n+1}\sigma}{\sqrt{3}}, \quad ||\mathbf{g}||_2 < \frac{2^{2n+1}\sigma}{\sqrt{3}}.$$

Note also that by (3.8), (3.9), (3.10), and (3.11), we get

$$|\hat{d}_j|, |d_j|, |\hat{g}_j|, |g_j| \le \sqrt{3}, \quad j = 1, \dots, n.$$

Define $d_{\min} := \min_{p \neq q} \left| d_p - d_q \right|$ and $g_{\min} := \min_{p \neq q} \left| g_p - g_q \right|$. Applying Theorem 6.2, we thus have that

$$\left| \left| \eta_{n,n}(d_1, \dots, d_n, \hat{d}_1, \dots, \hat{d}_n) \right| \right|_{\infty} < \frac{(1 + \sqrt{3})^{2n-1}}{d_{\min}^{n-1}} \frac{2^{2n+1}}{\sqrt{3}} \frac{\sigma}{m_{\min}},$$
(3.14)

and

$$\left| \left| \eta_{n,n}(g_1, \dots, g_n, \hat{g}_1, \dots, \hat{g}_n) \right| \right|_{\infty} < \frac{(1 + \sqrt{3})^{2n-1}}{g_{\min}^{n-1}} \frac{2^{2n+1}}{\sqrt{3}} \frac{\sigma}{m_{\min}}.$$
 (3.15)

We now demonstrate that we can reorder \hat{d}_j , \hat{g}_j to have $|\hat{d}_j - d_j| < \frac{d_{\min}}{2}$ and $|\hat{g}_j - g_j| < \frac{g_{\min}}{2}$, $j = 1, \dots, n$. First, since (3.8) and (3.10) hold, by Lemma 3.2 we have

$$d_{\min} \ge \frac{3}{2\pi} \min_{p \ne q} \tau \left| \left| \mathbf{y}_p - \mathbf{y}_q \right| \right|_1 \ge 11.475 \left(\frac{\sigma}{m_{\min}} \right)^{\frac{1}{2n-1}} > 2^{3/2} (1 + \sqrt{3}) \left(\frac{2^{5/2}}{\sqrt{3}} \frac{\sigma}{m_{\min}} \right)^{\frac{1}{2n-1}}, \tag{3.16}$$

and

$$g_{\min} \ge \frac{3}{2\pi} \min_{p \ne q} \tau \left| \left| \mathbf{y}_p - \mathbf{y}_q \right| \right|_1 \ge 11.475 \left(\frac{\sigma}{m_{\min}} \right)^{\frac{1}{2n-1}} > 2^{3/2} (1 + \sqrt{3}) \left(\frac{2^{5/2}}{\sqrt{3}} \frac{\sigma}{m_{\min}} \right)^{\frac{1}{2n-1}},$$

where we also use separation condition (2.5) in the above derivation. Let

$$\epsilon_d = \frac{(1+\sqrt{3})^{2n-1}}{d_{\min}^{n-1}} \frac{2^{2n+1}}{\sqrt{3}} \frac{\sigma}{m_{\min}}, \quad \epsilon_g = \frac{(1+\sqrt{3})^{2n-1}}{g_{\min}^{n-1}} \frac{2^{2n+1}}{\sqrt{3}} \frac{\sigma}{m_{\min}}.$$

By (3.16), we have

$$d_{\min}^{2n-1} \ge \frac{(1+\sqrt{3})^{2n-1}2^{3n+1}}{\sqrt{3}} \frac{\sigma}{m_{\min}}, \text{ or equivalently, } d_{\min}^n \ge 2^n \epsilon_d.$$

A similar result holds for g_{\min} and ϵ_g . Thus the conditions of Lemma 6.8 are satisfied. By Lemma 6.8, we have that after reordering \hat{d}_i , \hat{g}_j ,

$$\left|\hat{d}_j - d_j\right| < \frac{d_{\min}}{2}, \quad \left|\hat{g}_j - g_j\right| < \frac{g_{\min}}{2},$$

and

$$\begin{split} \left| \hat{d}_{j} - d_{j} \right| & \leq \left(\frac{2}{d_{\min}} \right)^{n-1} \epsilon_{d} = \left(\frac{1}{d_{\min}} \right)^{2n-2} \frac{(1 + \sqrt{3})^{2n-1} 2^{3n}}{\sqrt{3}} \frac{\sigma}{m_{\min}}, \\ \left| \hat{g}_{j} - g_{j} \right| & \leq \left(\frac{2}{g_{\min}} \right)^{n-1} \epsilon_{g} = \left(\frac{1}{g_{\min}} \right)^{2n-2} \frac{(1 + \sqrt{3})^{2n-1} 2^{3n}}{\sqrt{3}} \frac{\sigma}{m_{\min}}. \end{split}$$

Observing

$$e^{i\tau \hat{\mathbf{x}}_{j,1}} - e^{i\tau \mathbf{x}_{j,1}} = \frac{1}{2} \left(\hat{d}_j - d_j + \hat{g}_j - g_j \right), \qquad e^{i\tau \hat{\mathbf{x}}_{j,2}} - e^{i\tau \mathbf{x}_{j,2}} = \frac{1}{2} \left(\hat{d}_j - d_j - (\hat{g}_j - g_j) \right),$$

we conclude that

$$\left| e^{i\tau \hat{\mathbf{x}}_{j,1}} - e^{i\tau \mathbf{x}_{j,1}} \right| + \left| e^{i\tau \hat{\mathbf{x}}_{j,2}} - e^{i\tau \mathbf{x}_{j,2}} \right| \leq \left(\left(\frac{1}{d_{\min}} \right)^{2n-2} + \left(\frac{1}{g_{\min}} \right)^{2n-2} \right) \frac{(1+\sqrt{3})^{2n-1}2^{3n}}{\sqrt{3}} \frac{\sigma}{m_{\min}}.$$

On the other hand, by (3.8) and (3.9),

$$|\hat{\mathbf{x}}_{j,1} - \mathbf{x}_{j,1}| \le \frac{\pi}{6}$$
 and $|\hat{\mathbf{x}}_{j,2} - \mathbf{x}_{j,2}| \le \frac{\pi}{6}$

We further have

$$\begin{split} &\tau \left| \hat{\mathbf{x}}_{j,1} - \mathbf{x}_{j,1} \right| + \tau \left| \hat{\mathbf{x}}_{j,2} - \mathbf{x}_{j,2} \right| \leq \frac{\pi}{3} \left(\left| e^{i \hat{\mathbf{x}}_{j,1}} - e^{i \mathbf{x}_{j,1}} \right| + \left| e^{i \hat{\mathbf{x}}_{j,2}} - e^{i \mathbf{x}_{j,2}} \right| \right) \\ &\leq \left(\left(\frac{1}{d_{\min}} \right)^{2n-2} + \left(\frac{1}{g_{\min}} \right)^{2n-2} \right) \frac{(1 + \sqrt{3})^{2n-1} 2^{3n} \pi}{3\sqrt{3}} \frac{\sigma}{m_{\min}}. \end{split}$$

Recalling that $\tau = \frac{\Omega}{2n-1}$, we have

$$\left| \hat{\mathbf{x}}_{j,1} - \mathbf{x}_{j,1} \right| + \left| \hat{\mathbf{x}}_{j,2} - \mathbf{x}_{j,2} \right| \le \frac{2n-1}{\Omega} \left(\left(\frac{1}{d_{\min}} \right)^{2n-2} + \left(\frac{1}{g_{\min}} \right)^{2n-2} \right) \frac{(1+\sqrt{3})^{2n-1} 2^{3n} \pi}{3\sqrt{3}} \frac{\sigma}{m_{\min}}.$$

Note that by (3.16), we obtain that

$$D_{\min} \le \frac{2\pi(2n-1)}{3\Omega} d_{\min}$$
 and $D_{\min} \le \frac{2\pi(2n-1)}{3\Omega} g_{\min}$.

Thus

$$\begin{split} \left| \left| \hat{\mathbf{x}}_{j} - \mathbf{x}_{j} \right| \right|_{1} &\leq \frac{(1 + \sqrt{3})^{2n - 1} 2^{3n + 1} \pi (2n - 1)}{3\sqrt{3}\Omega} \left(\frac{2(2n - 1)}{3} \right)^{2n - 2} \left(\frac{\pi}{\Omega D_{\min}} \right)^{2n - 2} \frac{\sigma}{m_{\min}} \\ &= \frac{(1 + \sqrt{3})^{2n - 1} 2^{5n - 1} (2n - 1)^{2n - 1} \pi}{3^{2n - 0.5}\Omega} \left(\frac{\pi}{\Omega D_{\min}} \right)^{2n - 2} \frac{\sigma}{m_{\min}}. \end{split}$$

Since $||\hat{\mathbf{y}}_j - \mathbf{y}_j||_1 = ||\hat{\mathbf{x}}_j - \mathbf{x}_j||_1$, we further get

$$\left| \left| \hat{\mathbf{y}}_j - \mathbf{y}_j \right| \right|_1 \le \frac{(1 + \sqrt{3})^{2n - 1} 2^{5n - 1} (2n - 1)^{2n - 1} \pi}{3^{2n - 0.5} \Omega} \left(\frac{\pi}{\Omega D_{\min}} \right)^{2n - 2} \frac{\sigma}{m_{\min}}.$$

Since $D_{\min} \ge \frac{15.3\pi(n-0.5)}{\Omega} \left(\frac{\sigma}{m_{\min}}\right)^{\frac{1}{2n-1}}$, together with the above estimate, we can also show that

$$\left|\left|\mathbf{\hat{y}}_{j}-\mathbf{y}_{j}\right|\right|_{1}<\frac{D_{\min }}{2}.$$

This completes the proof.

4. An algorithm for the model order detection in two-dimensional DOA estimation

In this section, based on the observations made in Section 3.1, we propose a new algorithm, named coordinate-combination-based sweeping singular-value-thresholding number detection algorithm, for the model order detection in two-dimensional DOA estimations.

4.1. PROBLEM FORMULATION

The existing two-dimensional DOA algorithms usually try to estimate the azimuth and elevation angles (θ_j, ϕ_j) 's that are shown in Figure 4.1. More precisely, we consider n narrowband signals/sources impinging on an $(\Omega+1)\times(\Omega+1)$ uniform rectangular array (URA) with $(\Omega+1)^2$ well calibrated and identically polarized antenna elements. The signal received by these antenna elements in a single snapshot can be expressed by

$$\mathbf{Y}(\boldsymbol{\omega}) = \sum_{j=1}^{n} s_{j} p_{j} e^{jkd_{x}\boldsymbol{\omega}_{1}\mathbf{y}_{j,1}} e^{jkd_{y}\boldsymbol{\omega}_{2}\mathbf{y}_{j,2}} + \mathbf{W}(\boldsymbol{\omega}), \quad \boldsymbol{\omega} \in [0, 1, \dots, \Omega]^{2},$$

$$(4.1)$$

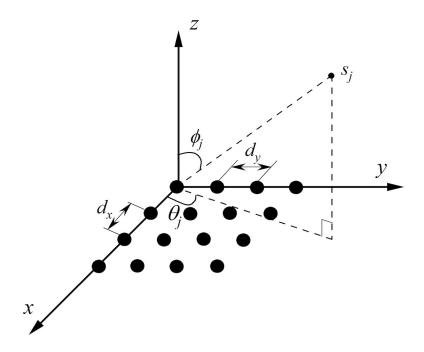


Figure 4.1: The geometry of a uniform rectangular array.

where s_j is the j-th incident signal, p_j is a complex constant denoting the signal/antenna polarization mismatch, k represents the wavenumber of the carrier frequency, and d_x and d_y denote the distance between adjacent antenna element along the x-axis and y-axis, respectively. $\mathbf{y}_{j,1} = \sin\phi_j\cos\theta_j$ is the direction component of signal s_j propagating along the x-axis and $\mathbf{y}_{j,2} = \sin\phi_j\sin\theta_j$ is the one propagating along the y-axis. The ϕ_j and θ_j denote respectively the elevation and azimuth angles of s_j . $\mathbf{W}(\boldsymbol{\omega})$ is the additive noise, which is usually assumed to be white Gaussian noise.

For convenience, we consider the following simplified form of (4.1):

$$\mathbf{Y}(\boldsymbol{\omega}) = \sum_{j=1}^{n} a_{j} e^{i\mathbf{y}_{j}^{\mathsf{T}}\boldsymbol{\omega}} + \mathbf{W}(\boldsymbol{\omega}), \qquad \boldsymbol{\omega} \in [0, 1, \cdots, \Omega]^{2},$$
(4.2)

where **W** is the noise with $||\mathbf{W}(\boldsymbol{\omega})||_{\infty} < \sigma$ and σ being the noise level. We aim to recover stably the number of the signals and the \mathbf{y}_j 's, by which the elevation and azimuth angles are stably resolved. For a better exposition, we still consider a discrete measure $\mu = \sum_{j=1}^n a_j \delta_{\mathbf{y}_j}$ and denote the $a_j \delta_{\mathbf{y}_j}$'s as sources. The measurement (4.2) can be viewed as the noisy Fourier data of the measure μ at some discrete points.

In this section and the next one, we shall propose new algorithms for detecting the model order and recovering the supports of μ from the measurement (4.2). Our number detection method is based on thresholding on a Hankel matrix assembled by data from modifications of (4.2) . The following subsection shall introduce the details of the Hankel matrix formulation.

We refer to [2, 3, 13, 27, 28, 36, 42, 43, 56, 60, 74, 75] for other model detecting algorithms.

4.2. HANKEL MATRIX CONSTRUCTION

The Hankel matrix is constructed by the following three steps.

Measurement modification by source translation

Due to the translation invariance, suppose the sources are supported in $[-\lambda, \lambda]^2$, we consider them displacing with a vector \mathbf{v} and get that $\mathbf{x}_j = \mathbf{y}_j + \mathbf{v}$. Using a simple measurement modification technique, we obtain the measurement for the new source $\tilde{\mu} = \sum_{j=1}^n a_j \delta_{\mathbf{x}_j}$. Specifically, we consider

$$\mathbf{X}(\boldsymbol{\omega}) = e^{i\mathbf{v}^{\mathsf{T}}\boldsymbol{\omega}}\mathbf{Y}(\boldsymbol{\omega}) = \sum_{j=1}^{n} a_{j}e^{i(\mathbf{y}_{j}+\mathbf{v})^{\mathsf{T}}\boldsymbol{\omega}} + e^{i\mathbf{v}^{\mathsf{T}}\boldsymbol{\omega}}\mathbf{W}(\boldsymbol{\omega})$$

$$= \sum_{j=1}^{n} a_{j}e^{i\mathbf{x}_{j}^{\mathsf{T}}\boldsymbol{\omega}} + \tilde{\mathbf{W}}(\boldsymbol{\omega}), \quad \boldsymbol{\omega} \in [0, 1, \cdots, \Omega]^{2},$$

$$(4.3)$$

with $|\tilde{\mathbf{W}}(\boldsymbol{\omega})| < \sigma$.

Measurement modification by coordinate-combination

The second procedure consists in modifying the measurement based on coordinate-combination. For s > 0, let $r = \frac{\Omega}{2s}$. From the measurement **X**, we construct a list of new data given by

$$\mathbf{D}(t) = \sum_{t_1 + t_2 = t, 0 \le t_1, t_2 \le t} {t \choose t_1} \mathbf{X}(\boldsymbol{\omega}_{rt_1, rt_2}), \quad t = 0, \dots, 2s,$$

where $\boldsymbol{\omega}_{rt_1,rt_2} = (rt_1,rt_2)^{\top}$. Note that

$$\mathbf{D}(t) = \sum_{j=1}^{n} a_{j} (e^{i\mathbf{x}_{j,1}r} + e^{i\mathbf{x}_{j,2}r})^{t} + \sum_{t_{1}+t_{2}=t,0 \leq t_{1},t_{2} \leq t} {t \choose t_{1}} \tilde{\mathbf{W}}(\boldsymbol{\omega}_{rt_{1},rt_{2}})$$

$$= \sum_{j=1}^{n} a_{j} (e^{i\mathbf{x}_{j,1}r} + e^{i\mathbf{x}_{j,2}r})^{t} + \hat{\mathbf{W}}(t),$$

where $\hat{\mathbf{W}}(t) = \sum_{t_1 + t_2 = t, 0 \le t_1, t_2 \le t} {t \choose t_1} \tilde{\mathbf{W}}(\boldsymbol{\omega}_{rt_1, rt_2}).$

Hankel matrix construction and singular value decomposition

Finally, from these $\mathbf{D}(t)$'s, we assemble the following Hankel matrix

$$\mathbf{H}(s) = \begin{pmatrix} \mathbf{D}(0) & \mathbf{D}(1) & \cdots & \mathbf{D}(s) \\ \mathbf{D}(1) & \mathbf{D}(2) & \cdots & \mathbf{D}(s+1) \\ \cdots & \cdots & \ddots & \cdots \\ \mathbf{D}(s) & \mathbf{D}(s+1) & \cdots & \mathbf{D}(2s) \end{pmatrix}. \tag{4.4}$$

We observe that $\mathbf{H}(s)$ has the decomposition

$$\mathbf{H}(s) = BAB^T + \Delta,\tag{4.5}$$

where $A = \operatorname{diag}(a_1, \dots, a_n)$ and $B = (\phi_s(e^{i\mathbf{x}_{j,1}r} + e^{i\mathbf{x}_{j,2}r}), \dots, \phi_s(e^{i\mathbf{x}_{j,1}r} + e^{i\mathbf{x}_{j,2}r}))$ with $\phi_s(\omega)$ being defined as

$$\phi_s(\omega) = (1, \omega, \cdots, \omega^s)^\top, \tag{4.6}$$

and

$$\Delta = \begin{pmatrix} \hat{\mathbf{W}}(0) & \hat{\mathbf{W}}(1) & \cdots & \hat{\mathbf{W}}(s) \\ \hat{\mathbf{W}}(1) & \hat{\mathbf{W}}(2) & \cdots & \hat{\mathbf{W}}(s+1) \\ \vdots & \vdots & \ddots & \vdots \\ \hat{\mathbf{W}}(s) & \hat{\mathbf{W}}(s+1) & \cdots & \hat{\mathbf{W}}(2s) \end{pmatrix}. \tag{4.7}$$

We denote the singular value decomposition of $\mathbf{H}(s)$ as

$$\mathbf{H}(s) = \hat{U}\hat{\Sigma}\hat{U}^*,$$

where $\hat{\Sigma} = \operatorname{diag}(\hat{\sigma}_1, \dots, \hat{\sigma}_n, \hat{\sigma}_{n+1}, \dots, \hat{\sigma}_{s+1})$ with the singular values $\hat{\sigma}_j$, $1 \le j \le s+1$, ordered in a decreasing manner. The source number n is then detected by a thresholding on these singular values. In the next subsection we will provide the theoretical guarantee of the threshold.

4.3. THEORETICAL GUARANTEE

Note that when there is no noise, $\mathbf{H}(s) = BAB^{\top}$. We have the following estimate for the singular values of BAB^{\top} .

Lemma 4.1. Let $n \ge 2$, $s \ge n$, $\mathbf{y}_j \in [-\frac{s\pi}{6\Omega}, \frac{s\pi}{6\Omega}]^2$, $1 \le j \le n$, and \mathbf{v} in (4.3) be $(0, \frac{s\pi}{\Omega})^\top$. Let

$$\sigma_1, \cdots, \sigma_n, 0, \cdots, 0$$

be the singular values of BAB^T in (4.5) ordered in a decreasing manner. Then the following estimate holds

$$\sigma_n \ge \frac{m_{\min} (3\theta_{\min}(\Omega, s))^{2n-2}}{n(2(1+\sqrt{3})\pi)^{2n-2}},$$
(4.8)

where $\theta_{\min}(\Omega, s) = \min_{p \neq j} \left| \left| \mathbf{y}_{p} \frac{\Omega}{2s} - \mathbf{y}_{j} \frac{\Omega}{2s} \right| \right|_{1}$.

Proof. Recall that σ_n is the minimum nonzero singular value of BAB^{\top} . Let $\ker(B^{\top})$ be the kernel space of B^{\top} and $\ker^{\perp}(B^{\top})$ be its orthogonal complement. Then we have

$$\sigma_n = \min_{\|x\|_2 = 1, x \in \ker^{\perp}(B^{\top})} \|BAB^{\top} x\|_2 \ge \sigma_{\min}(BA)\sigma_n(B^{\top})$$

On the other hand, since by the condition of the lemma $\mathbf{x}_j = \mathbf{y}_j + \mathbf{v} \in [-\frac{s\pi}{6\Omega}, \frac{s\pi}{6\Omega}] \times [\frac{5s\pi}{6\Omega}, \frac{7s\pi}{6\Omega}]$, we have $\frac{\Omega \mathbf{x}_j}{2s} \in [-\frac{\pi}{12}, \frac{\pi}{12}] \times [\frac{5\pi}{12}, \frac{7\pi}{12}]$. Thus, by Lemma 3.2, for $r = \frac{\Omega}{2s}$,

$$\min_{p \neq q} \left| e^{i\mathbf{x}_{p,1}r} + e^{i\mathbf{x}_{p,2}r} - (e^{i\mathbf{x}_{q,1}r} + e^{i\mathbf{x}_{q,2}r}) \right| \ge \frac{3}{2\pi} \theta_{\min}(\Omega, s).$$

Note also that $|e^{i\mathbf{x}_{p,1}r} + e^{i\mathbf{x}_{p,2}r}| \le \sqrt{3}$. Thus applying Lemma 6.3 and Corollary 6.2, we have

$$\sigma_{\min}(B) \ge \frac{1}{\sqrt{n}} \frac{\left(\frac{3}{2\pi}\theta_{\min}(\Omega,s)\right)^{n-1}}{(1+\sqrt{3})^{n-1}}.$$

Then, it follows that

$$\sigma_n \ge \sigma_{\min}(A) \left(\frac{\left(\frac{3}{2\pi} \theta_{\min}(\Omega, s)\right)^{n-1}}{(1+\sqrt{3})^{n-1}} \right)^2 \ge \frac{m_{\min} \left(3\theta_{\min}(\Omega, s)\right)^{2n-2}}{n(2(1+\sqrt{3})\pi)^{2n-2}}.$$

We now present the main result on the threshold for the singular values of the matrix $\mathbf{H}(s)$.

Theorem 4.1. Let $n \ge 2$, $s \ge n$ and $\mu = \sum_{j=1}^n a_j \delta_{\mathbf{y}_j}$ with $\mathbf{y}_j \in [-\frac{s\pi}{6\Omega}, \frac{s\pi}{6\Omega}]^2, 1 \le j \le n$. Let \mathbf{v} in (4.3) be equal to $(0, \frac{s\pi}{\Omega})^\top$. Then for the singular values of $\mathbf{H}(s)$ in (4.4), We have

$$\hat{\sigma}_j < \frac{4^{s+1}\sigma}{3}, \quad j = n+1, \dots, s+1.$$
 (4.9)

Moreover, if the following separation condition is satisfied

$$\min_{p \neq j} \left| \left| \mathbf{y}_p - \mathbf{y}_j \right| \right|_1 \ge \frac{4(1 + \sqrt{3})\pi s}{3\Omega} \left(\frac{2n4^{s+1}}{3} \frac{\sigma}{m_{\min}} \right)^{\frac{1}{2n-2}}, \tag{4.10}$$

then

$$\hat{\sigma}_n \ge \frac{4^{s+1}\sigma}{3}.\tag{4.11}$$

Proof. We first estimate $||\Delta||_2$ for Δ in (4.7). By the definition of $\hat{\mathbf{W}}(t)$, we have $|\hat{\mathbf{W}}(t)|_2 < 2^t \sigma$. Thus $||\Delta||_2 \le ||\Delta||_F < \frac{4^{s+1}\sigma}{3}$. By Weyl's theorem, we have $|\hat{\sigma}_j - \sigma_j| \le ||\Delta||_2$, $j = 1, \dots, n$. Together with $\sigma_j = 0$, $n+1 \le j \le s+1$, we get $|\hat{\sigma}_j| \le ||\Delta||_2 < \frac{4^{s+1}\sigma}{3}$, $n+1 \le j \le s+1$. This proves (4.9).

Let $\theta_{\min}(\Omega, s) = \frac{\Omega}{2s} \min_{p \neq q} \left| \left| \mathbf{y}_p - \mathbf{y}_q \right| \right|_1$. The separation condition (4.10) implies that

$$\theta_{\min}(\Omega, s) \ge \frac{2(1+\sqrt{3})\pi}{3} \left(\frac{2n4^{s+1}}{3} \frac{\sigma}{m_{\min}}\right)^{\frac{1}{2n-2}}.$$

By Lemma 4.1, we have

$$\sigma_n \ge \frac{m_{\min} (3\theta_{\min}(\Omega, s))^{2n-2}}{n(2(1+\sqrt{3})\pi)^{2n-2}} > 2\frac{4^{s+1}\sigma}{3}.$$
(4.12)

Similarly, by Weyl's theorem, $|\hat{\sigma}_n - \sigma_n| \le ||\Delta||_2$. Thus, $\hat{\sigma}_n \ge 2(s+1)\sigma - ||\Delta||_2 \ge \frac{4^{s+1}\sigma}{3}$. The conclusion (4.11) then follows.

4.4. COORDINATE-COMBINATION-BASED SWEEPING SINGULAR-VALUE-THRESHOLDING NUMBER DETECTION ALGORITHM

Based on Theorem 4.1, we can propose a simple thresholding algorithm, **Algorithm 1**, for the number detection.

Algorithm 1: Coordinate-combination-based singular-value-thresholding number detection algorithm

Input: Number s; Noise level σ ;

Input: Measurement: $\mathbf{Y}(\boldsymbol{\omega}), \boldsymbol{\omega} \in [0, 1, \dots, \Omega]^2$;

Input: Translation vector \mathbf{v} in \mathbb{R}^2 ;

1: Modify the measurement and get $\mathbf{X}(\boldsymbol{\omega}) = e^{i\mathbf{v}^{\top}\boldsymbol{\omega}}\mathbf{Y}(\boldsymbol{\omega})$;

2: Let $r = \Omega \mod 2s$, formulate $\mathbf{D}(t) = \sum_{t_1 + t_2 = t, 0 \le t_1, t_2 \le t} {t \choose t_1} \mathbf{X}(\boldsymbol{\omega}_{rt_1, rt_2}), \quad t = 0, \dots, 2s$;

3: Assemble the $(s+1) \times (s+1)$ Hankel matrix $\mathbf{H}(s)$ like (4.4) from $\mathbf{D}(t)$'s, and compute the singular value of $\mathbf{H}(s)$ as $\hat{\sigma}_1, \dots, \hat{\sigma}_{s+1}$ distributed in a decreasing manner;

4: Determine n by $\hat{\sigma}_n \ge \frac{4^{s+1}\sigma}{3}$ and $\hat{\sigma}_j < \frac{4^{s+1}\sigma}{3}$, $j = n+1, \dots, s+1$;

Return: n

Note that for **Algorithm 1** to work, in addition to the smallness of the noise level σ , we also need the integer s to be larger than the source number. However, a suitable s is not easy to estimate and large s may incur a deterioration of the resolution as indicated by (4.10). To remedy this issue, we propose a sweeping singular-value-thresholding number detection algorithm (**Algorithm 2**) below. In short, we detect the number $n_{recover}$ by **Algorithm 1** for all s from 2 to $\lfloor \frac{\Omega-1}{2} \rfloor$, and choose the greatest one n_{\max} as the number of point sources. When the detected $n_{recover}$ becomes smaller than n_{\max} for a large number of iterations, we will stop the loop. The details are summarized in **Algorithm2** below.

We remark that when s = n and the point sources satisfy

$$\min_{p \neq q} \left| \left| \mathbf{y}_p - \mathbf{y}_q \right| \right|_1 \ge \frac{Cn}{\Omega} \left(\frac{\sigma}{m_{\min}} \right)^{\frac{1}{2n-2}},\tag{4.13}$$

for some constant C, then (4.10) is satisfied. Thus by Theorem 4.1, for a suitable choice of \mathbf{v} , **Algorithm 1** can exactly detect the number n when s=n. As s increases to values greater than n, (4.9) implies that the number detected by **Algorithm 1** will not exceed n. Therefore, the sweeping singular-value-thresholding algorithm (**Algorithm 2**) can detect the exact number n when Ω is greater than 2n+1 and the point sources are separated by the minimal separation distance we derived in Theorem 2.1. This demonstrates the optimal performance of **Algorithm 2**. We also remark that the theoretical threshold derived in Theorem 4.1 seems to be larger than the one that is needed. One can improve the algorithm by choosing smaller threshold. Deriving new estimates for the thresholds in different cases is another interesting problem.

Algorithm 2: Coordinate-combination-based sweeping singular-value-thresholding number detection algorithm

```
Input: Noise level \sigma; Measurement: Y; Translation vector v;

Input: n_{max} = 0, smax_{index} = 2

for s = 2: \lfloor \frac{\Omega - 1}{2} \rfloor do

Input s, \sigma, Y, v to Algorithm 1, save the output of Algorithm 1 as n_{recover};

if n_{recover} > n_{max} then

n_{max} = n_{recover};

smax_{index} = s;

if s \ge smax_{index} + 2 then

break;

Return n_{max}.
```

4.5. Phase transition and performance of Algorithm 2

In this subsection, we conduct numerical experiments to demonstrate the phase transition phenomenon regarding the super-resolution factor (SRF) and the SNR using **Algorithm 2**. We consider recovering the number of three and four sources. We fix $\Omega=10$ and detect the source number from their noisy Fourier data at $[0,1,\cdots,\Omega]^2$. We consider sources in $[0,\frac{\pi}{2}]^2$ and the translation vector in **Algorithm 1** is $\mathbf{v}=(0,\frac{\pi}{2})^{\top}$. The noise level is σ and the minimum separation distance between sources is D_{\min} . We perform 10000 random experiments (the randomness is in the choice of $(d_{\min},\sigma,\mathbf{y}_j,a_j)$) and detect the source number by **Algorithm 2**. We record the number of each successful detection (source number is detected exactly) and failed detection. Figures 4.2 shows the result for the successful and unsuccessfully recovery in the parameter space $\log(SNR)$ versus $\log(SRF)$. It is observed that there is a line with slope (2n-2) in the parameter space of $\log(SRF)$ - $\log(SNR)$ above which the number detection is always successful. This phase transition phenomenon is exactly the one predicted by our theoretical results in Theorems 2.1 and 4.1. It also illustrates the efficiency of **Algorithm 2** as it can resolve the source number correctly in the regime where the source separation distance is of the order of the computational resolution limit.

5. AN ALGORITHM FOR THE SOURCE RECONSTRUCTION IN TWO-DIMENSIONAL DOA PROBLEMS

In this section, based on the idea of coordinate-combination, we propose a new MUSIC algorithm for resolving the sources in the two-dimensional DOA estimation. Our algorithm is named as coordinate-combination-based MUSIC algorithm; see **Algorithm 4**.

5.1. HANKEL MATRIX CONSTRUCTION

Similarly to the number detection algorithm in the above section, the MUSIC algorithm also relies on a singular value decomposition of certain Hankel matrix. Compared to conventional

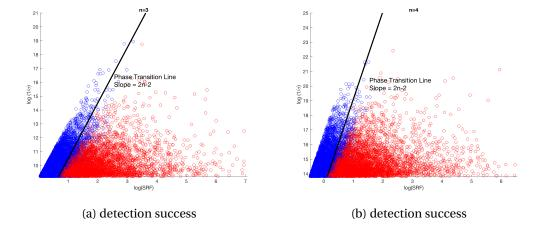


Figure 4.2: Plots of the successful and the unsuccessful number detection by **Algorithm 2** depending on the relation between $\log(SRF)$ and $\log(\frac{1}{\sigma})$. (a) illustrates that three sources can be exactly detected if $\log(\frac{1}{\sigma})$ is above a line of slope 4 in the parameter space. (b) illustrates that four sources can be exactly detected if $\log(\frac{1}{\sigma})$ is above a line of slope 6 in the parameter space.

MUSIC-based DOA algorithms, the main novelty of our algorithm lies in a different way of assembling Hankel matrices. Similarly to Section 4.2, the Hankel matrix construction here is also based on observations in Section 3.1 and the details are presented below.

Measurement modification by source translation

We consider the same model setting as (4.2) for the available measurement. We also perform the source translation and modify the measurement to get

$$\mathbf{X}(\boldsymbol{\omega}) = e^{i\mathbf{v}^{\mathsf{T}}\boldsymbol{\omega}}\mathbf{Y}(\boldsymbol{\omega}) = \sum_{j=1}^{n} a_{j}e^{i(\mathbf{y}_{j}+\mathbf{v})^{\mathsf{T}}\boldsymbol{\omega}} + e^{i\mathbf{v}^{\mathsf{T}}\boldsymbol{\omega}}\mathbf{W}(\boldsymbol{\omega})$$

$$= \sum_{j=1}^{n} a_{j}e^{i\mathbf{x}_{j}^{\mathsf{T}}\boldsymbol{\omega}} + \tilde{\mathbf{W}}(\boldsymbol{\omega}), \quad \boldsymbol{\omega} \in [0, 1, \dots, \Omega]^{2},$$
(5.1)

where $\mathbf{x}_{i} = \mathbf{y}_{i} + \mathbf{v}$ for a suitable $\mathbf{v} \in \mathbb{R}^{2}$ and $|\tilde{\mathbf{W}}(\boldsymbol{\omega})| < \sigma$.

Measurement modification by the coordinate-combination technique

Let $s = \lfloor \frac{\Omega}{2} \rfloor$. From the modified measurement $\mathbf{X}(\boldsymbol{\omega})$, we construct the following two lists of data:

$$\mathbf{D}(t) = \sum_{t_1 + t_2 = t, 0 \le t_1, t_2 \le t} {t \choose t_1} \mathbf{X}(\boldsymbol{\omega}_{t_1, t_2}), \quad t = 0, \dots, 2s,$$

$$\mathbf{G}(t) = \sum_{t_1 + t_2 = t, 0 \le t_1, t_2 \le t} (-1)^{t_2} {t \choose t_1} \mathbf{X}(\boldsymbol{\omega}_{t_1, t_2}), \quad t = 0, \dots, 2s,$$

where $\boldsymbol{\omega}_{t_1,t_2} = (t_1,t_2)^{\top}$. Note that

$$\begin{split} \mathbf{D}(t) &= \sum_{j=1}^{n} a_{j} (e^{i\mathbf{x}_{j,1}} + e^{i\mathbf{x}_{j,2}})^{t} + \sum_{t_{1} + t_{2} = t, 0 \leq t_{1}, t_{2} \leq t} \binom{t}{t_{1}} \widetilde{\mathbf{W}}(\boldsymbol{\omega}_{t_{1}, t_{2}}) \\ &= \sum_{j=1}^{n} a_{j} (e^{i\mathbf{x}_{j,1}} + e^{i\mathbf{x}_{j,2}})^{t} + \widehat{\mathbf{W}}_{d}(t), \\ \mathbf{G}(t) &= \sum_{j=1}^{n} a_{j} (e^{i\mathbf{x}_{j,1}} - e^{i\mathbf{x}_{j,2}})^{t} + \sum_{t_{1} + t_{2} = t, 0 \leq t_{1}, t_{2} \leq t} (-1)^{t_{2}} \binom{t}{t_{1}} \widetilde{\mathbf{W}}(\boldsymbol{\omega}_{t_{1}, t_{2}}) \\ &= \sum_{j=1}^{n} a_{j} (e^{i\mathbf{x}_{j,1}} - e^{i\mathbf{x}_{j,2}})^{t} + \widehat{\mathbf{W}}_{g}(t), \end{split}$$

where $\hat{\mathbf{W}}_d(t) = \sum_{t_1 + t_2 = t, 0 \le t_1, t_2 \le t} {t \choose t_1} \tilde{\mathbf{W}}(\boldsymbol{\omega}_{t_1, t_2})$ and $\hat{\mathbf{W}}_g(t) = \sum_{t_1 + t_2 = t, 0 \le t_1, t_2 \le t} (-1)^{t_2} {t \choose t_1} \tilde{\mathbf{W}}(\boldsymbol{\omega}_{t_1, t_2})$.

Hankel matrix construction

Finally, from these $\mathbf{D}(t)$, $\mathbf{G}(t)$'s, we assemble the following Hankel matrices:

$$\mathbf{H}_{d}(s) = \begin{pmatrix} \mathbf{D}(0) & \mathbf{D}(1) & \cdots & \mathbf{D}(s) \\ \mathbf{D}(1) & \mathbf{D}(2) & \cdots & \mathbf{D}(s+1) \\ \cdots & \cdots & \ddots & \cdots \\ \mathbf{D}(s) & \mathbf{D}(s+1) & \cdots & \mathbf{D}(2s) \end{pmatrix}, \quad \mathbf{H}_{g}(s) = \begin{pmatrix} \mathbf{G}(0) & \mathbf{G}(1) & \cdots & \mathbf{G}(s) \\ \mathbf{G}(1) & \mathbf{G}(2) & \cdots & \mathbf{G}(s+1) \\ \cdots & \cdots & \ddots & \cdots \\ \mathbf{G}(s) & \mathbf{G}(s+1) & \cdots & \mathbf{G}(2s) \end{pmatrix}. \quad (5.2)$$

5.2. STANDARD MUSIC ALGORITHM

In this subsection, we perform the standard MUSIC algorithm [40, 45, 58, 65] for the Hankel matrix $\mathbf{H}_d(s)$, $\mathbf{H}_g(s)$ in (5.2). For ease of presentation, we only introduce the MUSIC algorithm for $\mathbf{H}_d(s)$. The one for $\mathbf{H}_g(s)$ can be developed in the same manner. Our algorithm first performs the singular value decomposition of $\mathbf{H}_d(s)$,

$$\mathbf{H}_d(s) = \hat{U}\hat{\Sigma}\hat{U}^* = [\hat{U}_1 \quad \hat{U}_2] \operatorname{diag}(\hat{\sigma}_1, \hat{\sigma}_2, \dots, \hat{\sigma}_n, \hat{\sigma}_{n+1}, \dots, \hat{\sigma}_{s+1}) [\hat{U}_1 \quad \hat{U}_2]^*,$$

where $\hat{U}_1 = (\hat{U}(1), \cdots, \hat{U}(n)), \hat{U}_2 = (\hat{U}(n+1), \cdots, \hat{U}(s+1))$ with n being the estimated source number (model order). The source number n can be detected by **Algorithm 2** and many other algorithms such as those in [2, 13, 27, 28, 42, 43, 60, 74, 75]. Denote the orthogonal projection onto the space \hat{U}_2 by $\hat{P}_2 x = \hat{U}_2 (\hat{U}_2^* x)$. For a test vector $\Phi(d) = (1, d, \cdots, d^s)^{\top}$, one defines the MUSIC imaging functional

$$\hat{J}(d) = \frac{||\Phi(d)||_2}{||\hat{P}_2\Phi(d)||_2} = \frac{||\Phi(d)||_2}{||\hat{U}_2^*\Phi(d)||_2}.$$

The local maximizer of $\hat{J}(d)$ indicates the supports of the sources. In practice, one can test evenly spaced points in a specified region and plot the discrete imaging functional and then determine the sources by detecting the peaks. In our case, we only need to test some discrete points $d \in \mathbb{C}$ with $|d| \le 2$ and select the peak by certain algorithms (such as the one in [45] or its two-dimensional analog). Finally, we summarize the standard MUSIC algorithm in **Algorithm 3** below.

Algorithm 3: Standard MUSIC algorithm

Input: Source number *n*;

Input: Modified measurements: $\mathbf{D}(t)$ (or $\mathbf{G}(t)$), $t = 0, \dots, s$ with $s \ge n$;

Input: Test points d's;

1: Formulate the $(s+1) \times (s+1)$ Hankel matrix $\mathbf{H}_d(s)$ from $\mathbf{D}(t)$'s as (5.2);

2: Compute the singular vectors of $\mathbf{H}_d(s)$ as $\hat{U}(1), \hat{U}(2), \dots, \hat{U}(s+1)$ and form the noise space $\hat{U}_2 = (\hat{U}(n+1), \dots, \hat{U}(s+1))$;

3: For test points d's, construct the test vector $\Phi(d) = (1, d, \dots, d^s)^\top$;

4: Plot the MUSIC imaging functional $\hat{J}(d) = \frac{||\Phi(d)||_2}{||\hat{U}_2^*\Phi(d)||_2}$;

5: Select the peak locations \hat{d}_j 's in the plot of $\hat{J}(d)$.

5.3. COORDINATE-COMBINATION-BASED MUSIC ALGORITHM

After applying the MUSIC algorithm to both $\mathbf{H}_d(s)$, $\mathbf{H}_g(s)$, we expect to reconstruct n \hat{d}_j 's which is close to $d_j = e^{i\mathbf{x}_{j,1}} + e^{i\mathbf{x}_{j,2}}$, and n \hat{g}_j 's which is close to $g_j = e^{i\mathbf{x}_{j,1}} - e^{i\mathbf{x}_{j,2}}$. The next question is how to link the pair \hat{d}_j , \hat{g}_j that correspond to the same source. This is an inevitable pair matching issues in most of the two-dimensional DOA algorithms [42], where ad hoc schemes [14,34,77,79] were derived to associate the estimated azimuth and elevation angles. Here, in contrast with conventional DOA algorithms, we do not need to link the azimuth and elevation angles but to link \hat{d}_j and \hat{g}_j .

Observe that $|d_j + g_j| = |2e^{i\mathbf{x}_{j,1}}| = 2$ and $|d_j - g_j| = |2e^{i\mathbf{x}_{j,2}}| = 2$. We can use this criterion to match the pair \hat{d}_i , \hat{g}_j that they should satisfy

$$|\hat{d}_{j} + \hat{g}_{j}| \approx 2, \quad |\hat{d}_{j} - \hat{g}_{j}| \approx 2.$$
 (5.3)

For example, we could consider the following minimization problem:

$$\min_{\pi \in \zeta(n)} \sum_{i=1}^{n} \left| |\hat{d}_{j} + \hat{g}_{\pi_{j}}| - 2 \right| + \left| |\hat{d}_{j} - \hat{g}_{\pi_{j}}| - 2 \right|, \tag{5.4}$$

where $\zeta(n)$ is the set of all permutations of $\{1, \dots, n\}$. This can be viewed as a balanced assignment problem [52], which can be solved efficiently by many algorithms such as the Hungarian algorithm.

We remark that our pair matching algorithm is not the one usually required in other onedimensional based DOA algorithms. Unlike our case, the other pair matching problem is not an assignment problem, wherefore the pair matching is usually time consuming or complex processing is conducted to reduce the computational cost.

Algorithm 4: Coordinate-combination-based MUSIC algorithm for two-dimensional DOA

```
Input: Source number n; noise level \sigma;
Input: Measurement: \mathbf{Y}(\boldsymbol{\omega}), \boldsymbol{\omega} \in [0, 1, \cdots, \Omega]^2;
Input: Translation vector \mathbf{v} in \mathbb{R}^2;
Input: Evenly spaced test points d \in \mathbb{C} with |d| \leq 2;
1: Modify the measurement and get \mathbf{X}(\boldsymbol{\omega}) = e^{i\mathbf{v}^{\mathsf{T}}\boldsymbol{\omega}}\mathbf{Y}(\boldsymbol{\omega});
2: Let s = \lfloor \frac{\Omega}{2} \rfloor, formulate \mathbf{D}(t) = \sum_{t_1 + t_2 = t, 0 \leq t_1, t_2 \leq t} \binom{t}{t_1} \mathbf{X}(\boldsymbol{\omega}_{t_1, t_2}), \mathbf{G}(t) = \sum_{t_1 + t_2 = t, 0 \leq t_1, t_2 \leq t} (-1)^{t_2} \binom{t}{t_1} \mathbf{X}(\boldsymbol{\omega}_{t_1, t_2}), t = 0, \cdots, 2s;
3: Input \mathbf{D}, n and test points d's into Algorithm 3 and get the output \hat{d}_1, \cdots, \hat{d}_n;
4: Input \mathbf{G}, n and test points d's into Algorithm 3 and get the output \hat{g}_1, \cdots, \hat{g}_n;
5: Matching the \hat{d}_j, \hat{g}_j's by applying an assignment algorithm (match pairs in matlab) to solve (5.4) and get the pair list \{(\hat{d}_j, \hat{g}_j)\}^{j=1^n};
6: Get \frac{\hat{d}_j + \hat{g}_j}{2} and \frac{\hat{d}_j - \hat{g}_j}{2}, j = 1, \cdots, n. Get e^{i\hat{\mathbf{x}}_{j,1}r} by considering the closest point to \frac{\hat{d}_j + \hat{g}_j}{2} on the unit circle. Get e^{i\hat{\mathbf{x}}_{j,2}} by considering the closest point to \frac{\hat{d}_j - \hat{g}_j}{2} on the unit circle; 7: The recovered \hat{\mathbf{x}}_j = (\hat{\mathbf{x}}_{j,1}, \hat{\mathbf{x}}_{j,2})^{\top}. Reconstruct \hat{\mathbf{y}}_j = \hat{\mathbf{x}}_j - \mathbf{v}, j = 1, \cdots, n; Return: \hat{\mathbf{y}}_1, \cdots, \hat{\mathbf{y}}_n.
```

5.4. SUPERIORITY OF THE ALGORITHM

5.4.1. OVERCOME THE ISSUE OF SEPARATION DISTANCE LOSS IN CONVENTIONAL TWO-DIMENSIONAL DOA ALGORITHMS

Despite the fact that different recovering methods are proposed for DOA estimation in two dimensions, the conventional way for tackling the problem has hardly exceeded the scope of recovering the two direction (x- and y-direction) components of sources individually. Thus, as illustrated in Figure 5.1, severe loss of the source separation distance in one dimension is always an inevitable issue that causes unstable recovery of the direction components. Most of the researches ignored this issue and some papers [72, 73] proposed ad hoc schemes to enhance the reconstruction but in a complex manner.

Our method is a new one-dimensional-based algorithm where the issue of severe source separation distance loss is avoided in a simple way. In our algorithm, the separation distance between direction components of sources are still preserved. This has been demonstrated by Lemma 3.2 for $\boldsymbol{\theta}_j \in [0,\pi]^2$, j=1,2 with $\frac{\pi}{3} \leq \boldsymbol{\theta}_{j,2} - \boldsymbol{\theta}_{j,1} \leq \frac{2}{3}\pi$, j=1,2. Furthermore, Theorem 5.1 shows that, for $\mathbf{y}_j \in [0,\frac{\pi}{2}]^2$ and $\mathbf{v} = (0,\frac{\pi}{2})^{\top}$, the separation distance between $\mathbf{x}_j = \mathbf{y}_j + \mathbf{v}$'s can be preserved after the coordinate-combination. By Theorem 5.1, if the distance between the \mathbf{x}_j 's is a certain constant C, then the distance between $e^{i\mathbf{x}_{j,1}} + e^{i\mathbf{x}_{j,2}}$ is larger than $\frac{2C}{\pi^2}$ times the original distance. For better results of preservation of the distance, as indicated by Theorems 2.1 and 2.2, we could consider sources in a smaller region with a specified translation. In the numerical experiments presented in this paper, for ease of discussion and presentation, we will consider sources in $[0,\frac{\pi}{2}]^2$ and the translation vector $\mathbf{v}=(0,\frac{\pi}{2})^{\top}$. We leave the recovering strategies of the whole region $[0,2\pi]^2$ and other enhancement for future works.

Theorem 5.1. For two different vectors $\mathbf{x}_j \in [0, \frac{\pi}{2}] \times [\frac{\pi}{2}, \pi]$, $j = 1, 2, if ||\mathbf{x}_1 - \mathbf{x}_2||_1 \ge C$ for a constant C, then

$$\left| e^{i\mathbf{x}_{1,1}} + e^{i\mathbf{x}_{1,2}} - (e^{i\mathbf{x}_{2,1}} + e^{i\mathbf{x}_{2,2}}) \right| \ge \frac{2C}{\pi^2}C.$$

Proof. We prove the lemma by considering the following two cases.

Case 1: $0 \le \mathbf{x}_{1,1} \le \mathbf{x}_{2,1} \le \mathbf{x}_{2,2} \le \mathbf{x}_{1,2} \le \pi$.

In this case,

$$\left| e^{i\mathbf{x}_{1,1}} + e^{i\mathbf{x}_{1,2}} - (e^{i\mathbf{x}_{2,1}} + e^{i\mathbf{x}_{2,2}}) \right| \ge \left| e^{i\mathbf{x}_{2,1}} + e^{i\mathbf{x}_{2,2}} \right| - \left| e^{i\mathbf{x}_{1,1}} + e^{i\mathbf{x}_{1,2}} \right| \\
\ge 2 \left(\cos(\frac{\phi_2}{2}) - \cos(\frac{\phi_1}{2}) \right),$$

where $\phi_j = \mathbf{x}_{j,2} - \mathbf{x}_{j,1}$, j = 1,2. By the assumption of the theorem, we have $C \le \phi_1 - \phi_2 \le \pi$ and $C \le \phi_1 + \phi_2 \le 2\pi$. Thus

$$2\left(\cos(\frac{\phi_2}{2}) - \cos(\frac{\phi_1}{2})\right) = 4\sin(\frac{\phi_1 + \phi_2}{4})\sin(\frac{\phi_1 - \phi_2}{4}) \ge 4\sin(\frac{C}{4})\sin(\frac{C}{4}) \ge \frac{2C^2}{\pi^2}.$$

where the last inequality uses $\sin(\frac{C}{4}) \ge \frac{2\sqrt{2}}{\pi} \frac{C}{4}$ for $0 \le \frac{C}{4} \le \frac{\pi}{4}$.

Case 2: $0 \le \mathbf{x}_{1,1} \le \mathbf{x}_{2,1} \le \mathbf{x}_{1,2} \le \mathbf{x}_{2,2} \le \pi$.

Again, the idea is to calculate the angle between $e^{i\mathbf{x}_{1,1}}+e^{i\mathbf{x}_{1,2}}$ and $e^{i\mathbf{x}_{2,1}}+e^{i\mathbf{x}_{2,2}}$. By a simple analysis of the angle relations between $e^{i\mathbf{x}_{1,1}},e^{i\mathbf{x}_{1,2}},e^{i\mathbf{x}_{2,1}},e^{i\mathbf{x}_{2,2}}$, we obtain that the angle between $e^{i\mathbf{x}_{1,1}}+e^{i\mathbf{x}_{1,2}}$ and $e^{i\mathbf{x}_{2,1}}+e^{i\mathbf{x}_{2,2}}$ is $\frac{\mathbf{x}_{2,1}-\mathbf{x}_{1,1}+\mathbf{x}_{2,2}-\mathbf{x}_{1,2}}{2}$ which is larger than $\frac{C}{2}$. Thus

$$\left| e^{i\mathbf{x}_{1,1}} + e^{i\mathbf{x}_{1,2}} - (e^{i\mathbf{x}_{2,1}} + e^{i\mathbf{x}_{2,2}}) \right| \ge \max\left(\left| e^{i\mathbf{x}_{1,1}} + e^{i\mathbf{x}_{1,2}} \right|, \left| e^{i\mathbf{x}_{2,1}} + e^{i\mathbf{x}_{2,2}} \right| \right) \sin\left(\frac{C}{2}\right). \tag{5.5}$$

We next claim that

$$\max(\left|e^{i\mathbf{x}_{1,1}} + e^{i\mathbf{x}_{1,2}}\right|, \left|e^{i\mathbf{x}_{2,1}} + e^{i\mathbf{x}_{2,2}}\right|) \ge 2\cos(\frac{\pi - C/2}{2}).$$

Otherwise, $\mathbf{x}_{1,2} - \mathbf{x}_{1,1} > \pi - \frac{C}{2}$ and $\mathbf{x}_{2,2} - \mathbf{x}_{2,1} > \pi - \frac{C}{2}$, which is impossible when $||\mathbf{x}_1 - \mathbf{x}_2||_1 \ge C$. Thus the claim is proved. Together with (5.5), we arrive at

$$\left| e^{i\mathbf{x}_{1,1}} + e^{i\mathbf{x}_{1,2}} - (e^{i\mathbf{x}_{2,1}} + e^{i\mathbf{x}_{2,2}}) \right| \ge 2\sin(\frac{C}{4})\sin(\frac{C}{2}) \ge \frac{2C^2}{\pi^2}.$$

This completes the proof.

5.4.2. Phase transition and performance of Algorithm 4

Most of the conventional two-dimensional DOA algorithms consider multiple snapshots of measurements from coherent or incoherent signals. Also, the noise is usually assumed to be white Gaussian noise such that the expectation of the covariance matrix of the measurement vector is a sum of two terms, where the first term is from the correlation of the signals and the second one is the noise correlation matrix. Based on this crucial observation, many algorithms were derived to tackle the problem. Differently to the above model, we consider

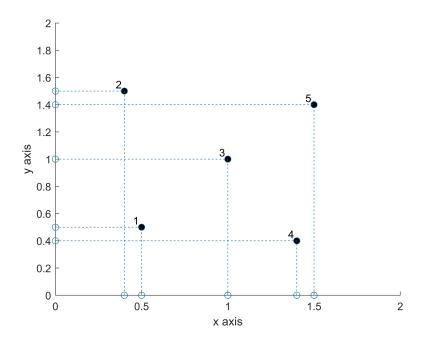


Figure 5.1: Although the sources are well-separated, the direction components of sources are closely spaced.

recovering the source from a single measurement with deterministic noise. Thus we do not compare the performance of our algorithm with those algorithms with statistical model. We demonstrate the super-resolution capacity of our algorithm for the single snapshot case by showing the phase transition of the algorithm. We will derive a coordinate-combination-based MUSIC algorithm for multiple snapshots case in a forthcoming work.

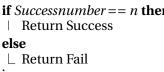
We now describe the numerical experiments for demonstrating the phase transition phenomenon of our algorithm in terms of the SNR versus the super-resolution factor. We fix Ω = 10 and consider three and four sources separated by the minimum separation distance D_{\min} , i.e., $\min_{p \neq q} ||\mathbf{y}_p - \mathbf{y}_q||_1 \ge D_{\min}$. We perform 10000 random experiments (the randomness is in the choice of $(D_{\min}, \sigma, \mathbf{y}_j, a_j)$ to recover the sources using **Algorithm 4**. The reconstruction is viewed and recorded as successful if the recovered source is in a $\frac{D_{\min}}{3}$ -neighborhood of the underlying source, otherwise it is unsuccessful; See **Algorithm 5** for the details of a single experiment. The results of the experiments are summarized in Figure 4.2 which shows each successful and unsuccessfully recovery with respective to the $\log(SRF)$ and $\log(SNR)$. It is observed that there is a line with slope (2n-1) in the parameter space $\log(SRF)$ versus $\log(SNR)$ above which the source is stably reconstructed for every realization. This phase transition phenomenon is exactly the one predicted by our theoretical result in Theorems 2.2. It also manifests the efficiency of **Algorithm 4** as it can resolve the source in the regime where the source separation distance is of the order of the computational resolution limit.

Algorithm 5: A single experiment

```
Input: Sources \mu = \sum_{j=1}^{n} a_j \delta_{\mathbf{y}_j}; Noise level \sigma;
Input: Measurements: \mathbf{Y}(\boldsymbol{\omega}), \boldsymbol{\omega} = [0,1,\cdots,\Omega]^2;
1: Successnumber = 0;
2: Input source number n and measurement \mathbf{Y} to Algorithm 4 and save the output as \mathbf{y}_1, \cdots, \mathbf{y}_n;
for each \ 1 \leq j \leq n do

Compute the error for the source location \mathbf{y}_j: e_j := \min_{\hat{\mathbf{y}}_i, l=1,\cdots,n} ||\hat{\mathbf{y}}_l - \mathbf{y}_j||_2;
The source location \mathbf{y}_j is recovered successfully if

e_j < \frac{\min_{p \neq j} ||\mathbf{y}_p - \mathbf{y}_j||_2}{3};
and
Successnumber = Successnumber + 1;
```



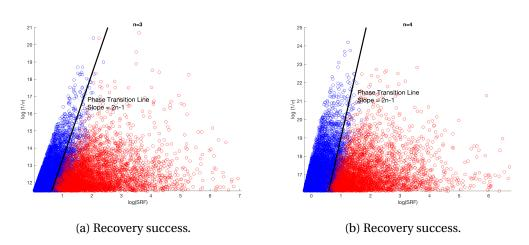


Figure 5.2: Plots of the successful and the unsuccessful location recoveries by **Algorithm 4** in terms of $\log(\frac{1}{\sigma})$ versus $\log(SRF)$. (a) illustrates that locations of three point sources can be stably recovered if $\log(\frac{1}{\sigma})$ is above a line of slope 5 in the parameter space. Conversely, for the same case, (b) shows that locations of four point sources can be stably recovered if $\log(\frac{1}{\sigma})$ is above a line of slope 7 in the parameter space.

6. A NONLINEAR APPROXIMATION THEORY IN VANDERMONDE SPACE

In this section, we introduce the main technique, a nonlinear approximation theory in Vandermonde space [43, 44], that is used to deal with one-dimensional super-resolution problems. In [44], we have derived the theory for real numbers and in [43] for complex numbers on the unit circle. Here, we derive a different theory for arbitrary bounded complex numbers, which are related to the proofs of the main results of the paper.

For a given positive integer *s* and $\omega \in \mathbb{C}$, we denote by

$$\phi_s(\omega) = (1, \omega, \cdots, \omega^s)^\top \tag{6.1}$$

and call ϕ_s a Vandermonde vector. At the heart of the theory is the following nonlinear approximation problem in the Vandermonde space

$$\min_{\hat{a}_j, \hat{d}_j \in \mathbb{R}, |\hat{d}_j| \le d, j = 1, \dots, k} \left| \left| \sum_{j=1}^k \hat{a}_j \phi_s(\hat{d}_j) - v \right| \right|_2, \tag{6.2}$$

where $v = \sum_{j=1}^{k+1} a_j \phi_s(d_j)$ is a given vector. We shall derive a sharp lower-bound for this problem. In addition, we shall also investigate the stability of the approximation problem (6.2) for $v = \sum_{j=1}^k a_j \phi_s(d_j)$.

6.1. NOTATION AND PRELIMINARIES

We introduce some notation and preliminaries. We denote the Vandermonde matrix by

$$V_{s}(k) = \begin{pmatrix} 1 & \cdots & 1 \\ d_{1} & \cdots & d_{k} \\ \vdots & \ddots & \vdots \\ d_{1}^{s} & \cdots & d_{k}^{s} \end{pmatrix} = \left(\phi_{s}(d_{1}) \ \phi_{s}(d_{2}) \ \cdots \ \phi_{s}(d_{k})\right). \tag{6.3}$$

For a real matrix or a vector A, we denote by A^{\top} its transpose and by A^* its conjugate transpose.

We first present some basic properties of Vandermonde matrices.

Lemma 6.1. For k distinct complex numbers d_i 's, we have

$$||V_{k-1}(k)^{-1}||_{\infty} \le \max_{1 \le i \le k} \prod_{1 \le p \le k, p \ne i} \frac{1 + |d_p|}{|d_i - d_p|},$$

where $V_{k-1}(k)$ is the Vandermonde matrix $V_{k-1}(k)$ defined as in (6.3).

As a consequence, we directly have the following corollary.

Corollary 6.2. Let $d_{\min} = \min_{i \neq j} |d_i - d_j|$ and assume that $\max_{i=1,\dots,k} |d_i| \leq d$. Then

$$||V_{k-1}(k)^{-1}||_{\infty} \le \frac{(1+d)^{k-1}}{(d_{\min})^{k-1}}.$$

Lemma 6.3. For distinct $d_1, \dots, d_k \in \mathbb{C}$, define the Vandermonde matrices $V_{k-1}(k), V_s(k)$ as in (6.3) with $s \ge k-1$. Then the following estimate on their singular values holds:

$$\frac{1}{\sqrt{k}} \frac{1}{||V_{k-1}(k)^{-1}||_{\infty}} \leq \frac{1}{||V_{k-1}(k)^{-1}||_{2}} \leq \sigma_{\min}(V_{k-1}(k)) \leq \sigma_{\min}(V_{s}(k)).$$

Proof. The result holds by using properties of matrix norms.

Denote by

$$S_{1k}^j := \Big\{ \{\tau_1, \cdots, \tau_j\} : \tau_p \in \{1, \cdots, k\}, p = 1, \cdots, j \text{ and } \tau_p \neq \tau_q, \text{ for } p \neq q \Big\}.$$

Note that there is no order in $\{\tau_1, \dots, \tau_j\}$, i.e., $\{1,2\}$ and $\{2,1\}$ are the same sets. We then have the following decomposition of the Vandermonde matrix.

Proposition 6.4. The Vandermonde matrix $V_k(k)$ defined as in (6.3) can be reduced to the following form by using elementary column-addition operations, i.e.,

$$V_{k}(k)G(1)\cdots G(k-1)DQ(1)\cdots Q(k-1) = \begin{pmatrix} 1 & 0 & \cdots & 0 \\ 0 & 1 & \cdots & 0 \\ \vdots & \vdots & \ddots & \vdots \\ 0 & 0 & \cdots & 1 \\ v_{(k+1)1} & v_{(k+1)2} & \cdots & v_{(k+1)k} \end{pmatrix},$$
(6.4)

where $G(1), \dots, G(k-1), Q(1), \dots, Q(k-1)$ are elementary column-addition matrices,

$$D = diag(1, \frac{1}{(d_2 - d_1)}, \cdots, \frac{1}{\prod_{p=1}^{k-1} (d_k - d_p)})$$

and

$$\nu_{(k+1)j} = (-1)^{k-j} \sum_{\{\tau_1, \dots, \tau_{k+1-j}\} \in S_{1k}^{k+1-j}} d_{\tau_1} \cdots d_{\tau_{k+1-j}}.$$
 (6.5)

Proof. See Appendix B in [44].

Lemma 6.5. For an $s \times k$ complex matrix A of rank k with s > k, let V be the space spanned by columns of A and V^{\perp} be the orthogonal complement of V. Denote by $P_{V^{\perp}}$ the orthogonal projection to V^{\perp} , and set D = (A, v). We have

$$\min_{a\in\mathbb{C}^k}||Aa-v||_2=||P_{V^\perp}(v)||_2=\sqrt{\frac{\det(D^*D)}{\det(A^*A)}}.$$

 \Box

Proof. See Lemma 1 in [43].

Lemma 6.6. We have

$$\sqrt{\frac{\det(V_k(k)^* V_k(k))}{\det(V_{k-1}(k)^* V_{k-1}(k))}} = \sqrt{\sum_{j=0}^k |\nu_j|^2},$$
(6.6)

where $V_s(k)$ is defined as in (6.3) and $v_j = \sum_{\{\tau_1, \dots, \tau_j\} \in S_{1k}^j} d_{\tau_1} \dots d_{\tau_j}$. Especially, if $|d_j| < d, j = 1, \dots, k$, then

$$\sqrt{\frac{\det(V_k(k)^* V_k(k))}{\det(V_{k-1}(k)^* V_{k-1}(k))}} \le (1+d)^k. \tag{6.7}$$

Proof. Note that in Proposition 6.4, all the elementary column-addition matrices have unit determinant. As a result, $\det(V_k(k)^*V_k(k)) = \frac{\det(F^*F)}{\det(D^*D)}$, where F is the matrix in the right-hand side of (6.4), and D is the diagonal matrix in Proposition 6.4. A direct calculation shows that $\det(F^*F) = \sum_{j=0}^k |v_j|^2$, where we use (6.5). On the other hand, $V_{k-1}(k)$ is a standard Vandermonde matrix and we have $\det(V_{k-1}(k)^*V_{k-1}(k)) = \frac{1}{\det(D^*D)}$. Combining these results, (6.6) follows. The last statement can be derived from (6.6) and the estimate that

$$\sqrt{\sum_{j=0}^{k} |v_j|^2} \le \sum_{j=0}^{k} |v_j| \le \sum_{j=0}^{k} \binom{k}{j} d^j = (1+d)^k.$$

For reader's convenience, we finally present two auxiliary lemmas. For positive integers p, q and complex numbers $z_1, \dots, z_p, \hat{z}_1, \dots, \hat{z}_q$, we define

$$\eta_{p,q}(z_{1},\dots,z_{p},\hat{z}_{1},\dots,\hat{z}_{q}) = \begin{pmatrix} |z_{1}-\hat{z}_{1}|\dots|z_{1}-\hat{z}_{q}| \\ |z_{2}-\hat{z}_{1}|\dots|z_{2}-\hat{z}_{q}| \\ \vdots \\ |z_{p}-\hat{z}_{1}|\dots|z_{p}-\hat{z}_{q}| \end{pmatrix}.$$
(6.8)

The following two properties of $\eta_{p,q}$ hold.

Lemma 6.7. For complex numbers d_i , \hat{d}_i 's, we have the following estimate

$$\left\| \eta_{k+1,k}(d_1,\dots,d_{k+1},\hat{d}_1,\dots,\hat{d}_k) \right\|_{\infty} \ge \left(\frac{d_{\min}}{2}\right)^k$$

where $d_{\min} = \min_{j \neq p} |d_j - d_p|$ and $\eta_{k+1,k}(d_1, \dots, d_{k+1}, \hat{d_1}, \dots, \hat{d_k})$ is defined as in (6.8).

Proof. Because we have k+1 d_j 's and only k \hat{d}_j 's, there must exist one d_{j_0} so that

$$|d_{j_0} - \hat{d}_j| \ge \frac{d_{\min}}{2}, \quad j = 1, \dots, k.$$

Then the estimate in the lemma follows.

Lemma 6.8. Let d_j , $\hat{d}_j \in \mathbb{C}$, $j = 1, \dots, k$ satisfy $|d_j|$, $|\hat{d}_j| \le d$. Assume that

$$||\eta_{k,k}(d_1,\cdots,d_k,\hat{d}_1,\cdots,\hat{d}_k)||_{\infty} < \epsilon, \tag{6.9}$$

where $\eta_{k,k}(\cdots)$ is defined as in (6.8), and that

$$d_{\min} = \min_{p \neq q} |d_p - d_j| \ge 2\epsilon^{\frac{1}{k}}.$$
(6.10)

Then after reordering d_i 's, we have

$$\left| \hat{d}_j - d_j \right| < \frac{d_{\min}}{2}, \quad j = 1, \dots, k, \tag{6.11}$$

and moreover

$$\left| \hat{d}_j - d_j \right| \le \left(\frac{2}{d_{\min}} \right)^{k-1} \epsilon, \quad j = 1, \dots, k.$$
 (6.12)

Proof. See Appendix A.

6.2. LOWER-BOUND FOR THE APPROXIMATION PROBLEM (6.2)

In this section, we derive a lower-bound for the nonlinear approximation problem (6.2). We first consider the special case when ν is a Vandermonde vector.

Theorem 6.1. Let $k \ge 1$ and $\hat{d}_1, \dots, \hat{d}_k$ be k distinct complex numbers with $|\hat{d}_j| \le \hat{d}, 1 \le j \le k$. Define $A := (\phi_k(\hat{d}_1), \dots, \phi_k(\hat{d}_k))$, where $\phi_k(\hat{d}_j)$'s are defined as in (6.1). Let V be the k-dimensional space spanned by the column vectors of A, and let V^{\perp} be the one-dimensional orthogonal complement of V in \mathbb{C}^{k+1} . Let $P_{V^{\perp}}$ be the orthogonal projection onto V^{\perp} in \mathbb{C}^{k+1} . Then we have

$$\min_{a \in \mathbb{C}^k} \left| \left| Aa - \phi_k(x) \right| \right|_2 = \left| \left| P_{V^{\perp}}(\phi_k(x)) \right| \right|_2 = \left| v^* \phi_k(x) \right| \ge \frac{1}{(1 + \hat{d})^k} \left| \prod_{j=1}^k (x - \hat{d}_j) \right|,$$

where v is a unit vector in V^{\perp} and v^* is its conjugate transpose.

Proof. By Lemma 6.5, it follows that

$$\min_{a \in \mathbb{C}^k} \left| \left| Aa - \phi_k(x) \right| \right|_2 = \sqrt{\frac{\det(D^*D)}{\det(A^*A)}},$$

where $D = (\phi_k(\hat{d}_1), \dots, \phi_k(\hat{d}_k), \phi_k(x))$. Denote $\tilde{A} = (\phi_{k-1}(\hat{d}_1), \dots, \phi_{k-1}(\hat{d}_k))$. By (6.7), we have

$$\sqrt{\frac{\det(A^*A)}{\det(\tilde{A}^*\tilde{A})}} \le (1+\hat{d})^k.$$

Therefore,

$$\min_{a \in \mathbb{C}^k} \left| \left| Aa - \phi_k(x) \right| \right|_2 \ge \frac{1}{(1 + \hat{d})^k} \sqrt{\frac{\det(D^*D)}{\det(\tilde{A}^*\tilde{A})}}.$$

Note that D and \tilde{A} are square Vandermonde matrices. We can use the determinant formula to derive that

$$\min_{a \in \mathbb{C}^k} \left| \left| Aa - \phi_k(x) \right| \right|_2 \ge \frac{1}{(1+\hat{d})^k} \frac{|\Pi_{1 \le t$$

This completes the proof of the theorem.

We now consider the approximation problem (6.2) for the general case when v is a linear combination of Vandermonde vectors.

Theorem 6.2. Let $k \ge 1$. Assume (k+1) different complex numbers $d_j \in \mathbb{C}$, $j = 1, \dots, k+1$ with $|d_j| \le d$ and (k+1) $a_j \in \mathbb{C}$ with $|a_j| \ge m_{\min}$. Let $d_{\min} := \min_{j \ne p} |d_j - d_p|$. For $q \le k$, let $\hat{a}(q) = (\hat{a}_1, \hat{a}_2, \dots, \hat{a}_q)^\top$, $a = (a_1, a_2, \dots, a_{k+1})^\top$, and

$$\hat{A}(q) = (\phi_{2k}(\hat{d}_1), \dots, \phi_{2k}(\hat{d}_q)), A = (\phi_{2k}(d_1), \dots, \phi_{2k}(d_{k+1})),$$

where $\phi_{2k}(z)$ is defined as in (6.1). Then

$$\min_{\hat{a}_p, \hat{d}_p \in \mathbb{C}, |\hat{d}_p| \le \hat{d}, p = 1, \dots, q} ||\hat{A}(q)\hat{a}(q) - Aa||_2 \ge \frac{m_{\min}(d_{\min})^{2k}}{2^k (1+d)^k (1+\hat{d})^k}.$$

Proof. **Step 1**. Note that for q < k, we have

$$\min_{\hat{a}_p, \hat{d}_p \in \mathbb{C}, |\hat{d}_p| \le d, p = 1, \cdots, q} ||\hat{A}(q)\hat{a}(q) - Aa||_2 \ge \min_{\hat{a}_p, \hat{d}_p \in \mathbb{C}, |\hat{d}_p| \le d, p = 1, \cdots, k} ||\hat{A}(k)\hat{a}(k) - Aa||_2.$$

Hence we need only to consider the case when q = k. It then suffices to show that for any given $\hat{d}_j \in \mathbb{C}$, $|\hat{d}_j| \le \hat{d}$, $j = 1, \dots, k$, the following holds

$$\min_{\hat{a}_p \in \mathbb{C}, p=1, \dots, k} ||\hat{A}(k)\hat{a}(k) - Aa||_2 \ge \frac{m_{\min}(d_{\min})^{2k}}{2^k (1+d)^k (1+\hat{A})^k}.$$
(6.13)

So we fix $\hat{d}_1, \dots, \hat{d}_k$ in our subsequent argument.

Step 2. For $l = 0, \dots, k$, we define the following partial matrices

$$\hat{A}_{l} = \left(\begin{array}{ccc} \hat{d}_{1}^{l} & \cdots & \hat{d}_{k}^{l} \\ \hat{d}_{1}^{l+1} & \cdots & \hat{d}_{k}^{l+1} \\ \vdots & \vdots & \vdots \\ \hat{d}_{1}^{l+k} & \cdots & \hat{d}_{k}^{l+k} \end{array} \right), \quad A_{l} = \left(\begin{array}{ccc} (d_{1})^{l} & \cdots & (d_{k+1})^{l} \\ (d_{1})^{l+1} & \cdots & (d_{k+1})^{l+1} \\ \vdots & \vdots & \vdots \\ (d_{1})^{l+k} & \cdots & (d_{k+1})^{l+k} \end{array} \right).$$

It is clear that for all l,

$$\min_{\hat{a}(k) \in \mathbb{C}^k} ||\hat{A}(k)\hat{a}(k) - Aa||_2 \ge \min_{\hat{a} \in \mathbb{C}^k} ||\hat{A}_l \hat{a} - A_l a||_2. \tag{6.14}$$

Step 3. For each l, observe that $\hat{A}_l = \hat{A}_0 \operatorname{diag}(\hat{d}_1^l, \cdots, \hat{d}_k^l)$, $A_l = A_0 \operatorname{diag}(d_1^l, \cdots, d_{k+1}^l)$, and thus

$$\min_{\hat{a} \in \mathbb{C}^k} ||\hat{A}_l \hat{a} - A_l a||_2 \ge \min_{\hat{\alpha}_l \in \mathbb{C}^k} ||A_0 \hat{\alpha}_l - A_0 \alpha_l||_2, \tag{6.15}$$

where $\alpha_l = \left(a_1(d_1)^l, \cdots, a_{k+1}(d_{k+1})^l\right)^{\top}$. Let V be the space spanned by the column vectors of A_0 . Then the dimension of V is k, and the dimension of V^{\perp} , the orthogonal complement of V in \mathbb{C}^{k+1} , is one. Let $P_{V^{\perp}}$ be the orthogonal projection onto V^{\perp} . Note that $||P_{V^{\perp}}u||_2 = |v^*u|$ for $u \in \mathbb{R}^{k+1}$, where v is a unit vector in V^{\perp} and v^* is its conjugate transpose. We have

$$\min_{\hat{\alpha}_l \in \mathbb{C}^k} ||\hat{A}_0 \hat{\alpha}_l - A_0 \alpha_l||_2 = ||P_{V^{\perp}} (A_0 \alpha_l)||_2 = |v^* A_0 \alpha_l| = \left| \sum_{j=1}^{k+1} a_j (d_j)^l v^* \phi_k(d_j) \right| = |\beta_l|, \quad (6.16)$$

where

$$\beta_l = \sum_{j=1}^{k+1} a_j (d_j)^l v^* \phi_k(d_j), \text{ for } l = 0, 1, \dots, k.$$

Step 4. Denote $\beta = (\beta_0, \dots, \beta_k)^{\mathsf{T}}$. We have $B\hat{\eta} = \beta$, where

$$B = \begin{pmatrix} a_1 & a_2 & \cdots & a_{k+1} \\ a_1 d_1 & a_2 d_2 & \cdots & a_{k+1} d_{k+1} \\ \vdots & \vdots & \vdots & \vdots & \vdots \\ a_1 (d_1)^k & a_2 (d_2)^k & \cdots & a_{k+1} (d_{k+1})^k \end{pmatrix}, \quad \hat{\eta} = \begin{pmatrix} v^* \phi_k (d_1) \\ v^* \phi_k (d_2) \\ \vdots \\ v^* \phi_k (d_{k+1}) \end{pmatrix}.$$

Corollary 6.2 yields

$$||\hat{\eta}||_{\infty} = ||B^{-1}\beta||_{\infty} \le ||B^{-1}||_{\infty}||\beta||_{\infty} \le \frac{(1+d)^k}{m_{\min}(d_{\min})^k}||\beta||_{\infty}.$$

On the other hand, applying Theorem 6.1 to each term $|v^*\phi_k(d_j)|$, $j=1,2,\cdots k+1$, we have

$$||\hat{\eta}||_{\infty} \ge \frac{1}{(1+\hat{d})^k} ||\eta_{k+1,k}(d_1,\cdots,d_{k+1},\hat{d}_1,\cdots,\hat{d}_k)||_{\infty},$$

where $\eta_{k+1,k}(\cdots)$ is defined as in (6.8). Combining this inequality with Lemma 6.7, we get

$$||\hat{\eta}||_{\infty} \ge \frac{(d_{\min})^k}{2^k (1+\hat{d})^k}.$$

Then it follows that

$$||\beta||_{\infty} \ge \frac{m_{\min}(d_{\min})^{2k}}{2^k(1+d)^k(1+\hat{d})^k}.$$

Therefore, recalling (6.14)–(6.16), we arrive at

$$\min_{\hat{a}(k) \in \mathbb{C}^k} ||\hat{A}(k)\hat{a}(k) - Aa||_2 \ge \max_{0 \le l \le k} \min_{\hat{a} \in \mathbb{C}^k} ||\hat{A}_l\hat{a} - A_la||_2 = \max_{0 \le l \le k} |\beta_l| = ||\beta||_{\infty} \ge \frac{m_{\min}(d_{\min})^{2k}}{2^k (1+d)^k (1+\hat{d})^k}.$$

This proves (6.13) and hence the theorem.

6.3. STABILITY OF THE APPROXIMATION PROBLEM (6.2)

In the section we present a stability result for the approximation problem (6.2).

Theorem 6.3. Let $k \ge 1$. Assume k different complex numbers $d_j \in \mathbb{C}$, $j = 1, \dots, k$ with $|d_j| \le d$ and k $a_j \in \mathbb{C}$ with $|a_j| \ge m_{\min}$. Let $d_{\min} := \min_{p \ne q} |d_p - d_q|$. Assume that $\hat{d}_j \in \mathbb{C}$, $j = 1, \dots, k$ with $|\hat{d}_j| \le d$ satisfy

$$||\hat{A}\hat{a} - Aa||_2 < \sigma$$

where $\hat{a} = (\hat{a}_1, \dots, \hat{a}_k)^{\top}$, $a = (a_1, \dots, a_k)^{\top}$, and

$$\hat{A} = (\phi_{2k-1}(\hat{d}_1), \dots, \phi_{2k-1}(\hat{d}_k)), A = (\phi_{2k-1}(d_1), \dots, \phi_{2k-1}(d_k)).$$

Then

$$\left| \left| \eta_{k,k}(d_1, \dots, d_k, \hat{d}_1, \dots, \hat{d}_k) \right| \right|_{\infty} < \frac{(1+d)^{2k-1}}{d_{\min}^{k-1}} \frac{\sigma}{m_{\min}}.$$

Proof. Since $||\hat{A}\hat{a} - Aa||_2 < \sigma$, we have

$$\min_{\hat{\alpha}\in\mathbb{C}^k}||\hat{A}\hat{\alpha}-Aa||_2<\sigma,$$

and hence

$$\max_{0 \le l \le k-1} \min_{\hat{\alpha} \in \mathbb{C}^k} ||\hat{A}_l \hat{\alpha} - A_l a||_2 \le \min_{\hat{\alpha} \in \mathbb{C}^k} ||\hat{A} \hat{\alpha} - A a||_2 < \sigma, \tag{6.17}$$

where

$$\hat{A}_{l} = \left(\begin{array}{ccc} \hat{d}_{1}^{l} & \cdots & \hat{d}_{k}^{l} \\ \hat{d}_{1}^{l+1} & \cdots & \hat{d}_{k}^{l+1} \\ \vdots & \vdots & \vdots \\ \hat{d}_{1}^{l+k} & \cdots & \hat{d}_{k}^{l+k} \end{array} \right), \quad A_{l} = \left(\begin{array}{ccc} d_{1}^{l} & \cdots & d_{k}^{l} \\ d_{1}^{l+1} & \cdots & d_{k}^{l+1} \\ \vdots & \vdots & \vdots \\ d_{1}^{l+k} & \cdots & d_{k}^{l+k} \end{array} \right).$$

For each l, from the decomposition $\hat{A}_l = \hat{A}_0 \operatorname{diag}(\hat{d}_1^l, \cdots, \hat{d}_k^l)$, $A_l = A_0 \operatorname{diag}((d_1)^l, \cdots, (d_k)^l)$, we get

$$\min_{\hat{\alpha} \in \mathbb{C}^k} ||\hat{A}_l \hat{\alpha} - A_l a||_2 \ge \min_{\hat{\alpha}_l \in \mathbb{C}^k} ||\hat{A}_0 \hat{\alpha}_l - A_0 \alpha_l||_2, \tag{6.18}$$

where $\alpha_l = (a_1(d_1)^l, \cdots, a_k(d_k)^l)^{\top}$. Let V be the space spanned by the column vectors of \hat{A}_0 . Then the dimension of V is k, and V^{\perp} , the orthogonal complement of V in \mathbb{C}^{k+1} is of dimension one. We let V be a unit vector in V^{\perp} and let $P_{V^{\perp}}$ be the orthogonal projection onto V^{\perp} . Similarly to (6.16), we have

$$\min_{\hat{\alpha}_l \in \mathbb{C}^k} ||\hat{A}_0 \hat{\alpha}_l - A_0 \alpha_l||_2 = ||P_{V^{\perp}}(A_0 \alpha_l)||_2 = |v^* A_0 \alpha_l| = \left| \sum_{j=1}^k a_j (d_j)^l v^* \phi_k(d_j) \right| = |\beta_l|, \quad (6.19)$$

where $\beta_l = \sum_{j=1}^k a_j(d_j)^l v^* \phi_k(d_j)$. Let $\beta = (\beta_0, \dots, \beta_{k-1})^\top$. Moreover, similarly to Step 4 in the proof of Theorem 6.2, we have

$$\left\| \eta_{k,k}(d_1,\dots,d_k,\hat{d}_1,\dots,\hat{d}_k) \right\|_{\infty} \le \frac{(1+d)^{2k-1}}{m_{\min}(d_{\min})^{k-1}} ||\beta||_{\infty}.$$

On the other hand, (6.17)–(6.19) indicate that $||\beta||_{\infty} < \sigma$. Hence, we obtain that

$$\left\| \eta_{k,k}(d_1,\dots,d_k,\hat{d}_1,\dots,\hat{d}_k) \right\|_{\infty} \le \frac{(1+d)^{2k-1}}{(d_{\min})^{k-1}} \frac{\sigma}{m_{\min}}.$$

This completes the proof.

7. CONCLUSIONS AND FUTURE WORKS

In this paper, we have improved the estimates of resolution limits in two-dimensional super-resolution problems. We also theoretically demonstrate the optimal performance of a sparsity-promoting algorithm. Leveraging the new techniques in the proof, we have proposed a coordinate-combination-based model order detection algorithm and a coordinate-combination-based MUSIC algorithm for DOA estimation in two dimensions. The superiority of the introduced algorithms were demonstrated both theoretically or numerically.

Our work is also a start of many new topics. Firstly, one could extend the techniques to three- and k-dimensional spaces to improve the resolution estimates in higher dimensional super-resolution problems. Secondly, the idea of coordinate-combination could inspire new algorithms for two-dimensional DOA estimations in the case of multiple snapshots. These works will be presented in a near future.

A. PROOF OF LEMMA 6.8

Proof. **Step 1.** We claim that for each \hat{d}_p , $1 \le p \le k$, there exists one d_j such that $|\hat{d}_p - d_j| < \frac{d_{\min}}{2}$. By contradiction, suppose that there exists p_0 such that $|d_j - \hat{d}_{p_0}| \ge \frac{d_{\min}}{2}$ for all $1 \le j \le k$. Observe that

$$\eta_{k,k}(d_1,\dots,d_k,\hat{d}_1,\dots,\hat{d}_k)
= \operatorname{diag}(|d_1 - \hat{d}_{p_0}|,\dots,|d_k - \hat{d}_{p_0}|) \eta_{k,k-1}(d_1,\dots,d_k,\hat{d}_1,\dots,\hat{d}_{p_0-1},\hat{d}_{p_0+1},\dots,\hat{d}_k).$$

We write

$$\eta_{k,k} = \eta_{k,k}(d_1, \dots, d_k, \hat{d}_1, \dots, \hat{d}_k)$$
 and $\eta_{k,k-1} = \eta_{k,k-1}(d_1, \dots, d_k, \hat{d}_1, \dots, \hat{d}_{p_0-1}, \hat{d}_{p_0+1}, \dots, \hat{d}_k)$.

Using Lemma 6.7, we have

$$||\eta_{k,k}||_{\infty} \ge \frac{d_{\min}}{2}||\eta_{k,k-1}||_{\infty} \ge \left(\frac{d_{\min}}{2}\right)^k \ge \epsilon,$$

where we have used (6.10) in the last inequality above. This contradicts (6.9) and hence proves our claim.

Step 2. We claim that for each d_j , $1 \le j \le k$, there exists one and only one \hat{d}_p such that

$$|d_j - \hat{d}_p| < \frac{d_{\min}}{2}.$$

It suffices to show that for each d_j , $1 \le j \le k$, there is only one \hat{d}_p such that $|d_j - \hat{d}_p| < \frac{d_{\min}}{2}$. By contradiction, suppose that there exist p_1 , p_2 , and j_0 such that $|d_{j_0} - \hat{d}_{p_1}| < \frac{d_{\min}}{2}$, $|d_{j_0} - \hat{d}_{p_2}| < \frac{d_{\min}}{2}$. Then for all $j \ne j_0$, we have

$$\left| (d_j - \hat{d}_{p_1})(d_j - \hat{d}_{p_2}) \right| \ge \frac{(d_{\min})^2}{4}.$$
 (A.1)

Similarly to the argument in Step 1, we separate the factors involving \hat{d}_{p_1} , \hat{d}_{p_2} , d_{j_0} from $\eta_{k,k}$ and consider

$$\eta_{k-1,k-2} = \eta_{k-1,k-2}(d_1,\cdots,d_{j_0-1},d_{j_0+1},\cdots,d_k,\hat{d}_1,\cdots,\hat{d}_{p_1-1},\hat{d}_{p_1+1},\cdots,\hat{d}_{p_2-1},\hat{d}_{p_2+1},\cdots,\hat{d}_k).$$

Note that the components of $\eta_{k-1,k-2}$ differ from those of $\eta_{k,k}$ only by the factors $|(d_j-\hat{d}_{p_1})(d_j-\hat{d}_{p_2})|$ for $j=1,\cdots,j_0-1,j_0+1,\cdots,k$. We can show that

$$||\eta_{k,k}||_{\infty} \geq \frac{(d_{\min})^2}{4}||\eta_{k-1,k-2}||_{\infty} \geq \epsilon,$$

where we have used Lemma 6.7 and (6.10) for establishing the last inequality above. This contradicts (6.9) and hence proves our claim.

Step 3. By the result in Step 2, we can reorder \hat{d}_i 's to get

$$|\hat{d}_j - d_j| < \frac{d_{\min}}{2}, \quad j = 1, \dots, k.$$

We now prove (6.12). It is clear that $|\hat{d}_p - d_j| > \frac{d_{\min}}{2}$, $p \neq j$. Thus

$$|(d_j - \hat{d}_1) \cdots (d_j - \hat{d}_k)| > |d_j - d_j| (\frac{d_{\min}}{2})^{k-1}, \quad j = 1, 2, \dots, k.$$
 (A.2)

Further, we get

$$|d_j - \hat{d}_j| < \left(\frac{2}{d_{\min}}\right)^{k-1} ||\eta_{k,k}||_{\infty} \le \left(\frac{2}{d_{\min}}\right)^{k-1} \epsilon, \quad j = 1, 2, \cdots, k.$$

This completes the proof of the lemma.

REFERENCES

- [1] Ernst Abbe. Beiträge zur theorie des mikroskops und der mikroskopischen wahrnehmung. *Archiv für mikroskopische Anatomie*, 9(1):413–468, 1873.
- [2] Hirotogu Akaike. Information theory and an extension of the maximum likelihood principle. In *Selected papers of hirotugu akaike*, pages 199–213. Springer, 1998.
- [3] Hirotugu Akaike. A new look at the statistical model identification. In *Selected Papers of Hirotugu Akaike*, pages 215–222. Springer, 1974.

- [4] Andrey Akinshin, Dmitry Batenkov, and Yosef Yomdin. Accuracy of spike-train fourier reconstruction for colliding nodes. In *2015 International Conference on Sampling Theory and Applications (SampTA)*, pages 617–621. IEEE, 2015.
- [5] Habib Ammari. *An introduction to mathematics of emerging biomedical imaging.* Mathematics & Applications.
- [6] Habib Ammari, Josselin Garnier, Wenjia Jing, Hyeonbae Kang, Mikyoung Lim, Knut Sølna, and Han Wang. *Mathematical and statistical methods for multistatic imaging*. Lecture Notes in Mathematics.
- [7] Jean-Marc Azais, Yohann De Castro, and Fabrice Gamboa. Spike detection from inaccurate samplings. *Applied and Computational Harmonic Analysis*, 38(2):177–195, 2015.
- [8] Dmitry Batenkov, Laurent Demanet, Gil Goldman, and Yosef Yomdin. Conditioning of partial nonuniform fourier matrices with clustered nodes. *SIAM Journal on Matrix Analysis and Applications*, 41(1):199–220, 2020.
- [9] Dmitry Batenkov, Gil Goldman, and Yosef Yomdin. Super-resolution of near-colliding point sources. *Information and Inference: A Journal of the IMA*, 05 2020. iaaa005.
- [10] E. Betzig, G.H. Patterson, R. Sougrat, O.W. Lindwasser, S. Olenych, J.S. Bonifacino, M.W. Davidson, J. Lippincott-Schwartz, and H.F. Hess. Imaging intracellular fluorescent proteins at nanometer resolution. *Science*, 313:1642–1645, 2006.
- [11] Emmanuel J. Candès and Carlos Fernandez-Granda. Towards a mathematical theory of super-resolution. *Commun. Pure Appl. Math.*, 67(6):906–956, 2014.
- [12] Sitan Chen and Ankur Moitra. Algorithmic foundations for the diffraction limit. In *Proceedings of the 53rd Annual ACM SIGACT Symposium on Theory of Computing*, pages 490–503, 2021.
- [13] Weiguo Chen, Kon Max Wong, and James P Reilly. Detection of the number of signals: A predicted eigen-threshold approach. *IEEE Transactions on Signal Processing*, 39(5):1088–1098, 1991.
- [14] Y-H Chen and C-H Chen. Direction-of-arrival and frequency estimations for narrow-band sources using two single rotation invariance algorithms with the marked subspace. In *IEE Proceedings F (Radar and Signal Processing)*, volume 139, pages 297–300. IET, 1992
- [15] Edward AK Cohen, Anish V Abraham, Sreevidhya Ramakrishnan, and Raimund J Ober. Resolution limit of image analysis algorithms. *Nature Communications*, 10(1):1–12, 2019.
- [16] Maxime Ferreira Da Costa and Yuejie Chi. On the stable resolution limit of total variation regularization for spike deconvolution. *IEEE Transactions on Information Theory*, 66(11):7237–7252, 2020.

- [17] Geoffrey De Villiers and E Roy Pike. *The Limits of Resolution*. CRC Press, 2016.
- [18] JE Fernandez Del Rio and MF Catedra-Perez. The matrix pencil method for two-dimensional direction of arrival estimation employing an l-shaped array. *IEEE transactions on antennas and propagation*, 45(11):1693–1694, 1997.
- [19] Laurent Demanet and Nam Nguyen. The recoverability limit for superresolution via sparsity. *arXiv preprint arXiv:1502.01385*, 2015.
- [20] Justin Demmerle, Eva Wegel, Lothar Schermelleh, and Ian M Dobbie. Assessing resolution in super-resolution imaging. *Methods*, 88:3–10, 2015.
- [21] Arnold Jan Den Dekker and A Van den Bos. Resolution: a survey. *JOSA A*, 14(3):547–557, 1997.
- [22] Quentin Denoyelle, Vincent Duval, and Gabriel Peyré. Support recovery for sparse super-resolution of positive measures. *Journal of Fourier Analysis and Applications*, 23(5):1153–1194, 2017.
- [23] G. Toraldo Di Francia. Resolving power and information. *JOSA*, 45(7):497–501, 1955.
- [24] David L. Donoho. Superresolution via sparsity constraints. *SIAM journal on mathematical analysis*, 23(5):1309–1331, 1992.
- [25] Vincent Duval and Gabriel Peyré. Exact support recovery for sparse spikes deconvolution. *Foundations of Computational Mathematics*, 15(5):1315–1355, 2015.
- [26] Walter Gautschi. On inverses of vandermonde and confluent vandermonde matrices. *Numerische Mathematik*, 4(1):117–123, 1962.
- [27] Keyong Han and Arye Nehorai. Improved source number detection and direction estimation with nested arrays and ulas using jackknifing. *IEEE Transactions on Signal Processing*, 61(23):6118–6128, 2013.
- [28] Zhaoshui He, Andrzej Cichocki, Shengli Xie, and Kyuwan Choi. Detecting the number of clusters in n-way probabilistic clustering. *IEEE Transactions on Pattern Analysis and Machine Intelligence*, 32(11):2006–2021, 2010.
- [29] S.W. Hell and J. Wichmann. Breaking the diffraction resolution limit by stimulated emission: stimulated-emission-depletion fluorescence microscopy. *Opt. Lett.*, 19:780–782, 1994.
- [30] C Helstrom. The detection and resolution of optical signals. *IEEE Transactions on Information Theory*, 10(4):275–287, 1964.
- [31] Carl W Helstrom. Detection and resolution of incoherent objects by a background-limited optical system. *JOSA*, 59(2):164–175, 1969.
- [32] S.T. Hess, T.P.K. Girirajan, and M.D. Mason. Ultra-high resolution imaging by fluorescence photoactivation localization microscopy. *Biophys. J.*, 91:4258–4272, 2006.

- [33] William V Houston. A compound interferometer for fine structure work. *Physical Review*, 29(3):478, 1927.
- [34] Richard L Johnson and Gina E Miner. An operational system implementation of the ESPIRIT DF algorithm. *IEEE transactions on aerospace and electronic systems*, 27(1):159–166, 1991.
- [35] Shohei Kikuchi, Hiroyuki Tsuji, and Akira Sano. Pair-matching method for estimating 2-d angle of arrival with a cross-correlation matrix. *IEEE Antennas and Wireless Propagation Letters*, 5:35–40, 2006.
- [36] DN Lawley. Tests of significance for the latent roots of covariance and correlation matrices. *biometrika*, 43(1/2):128–136, 1956.
- [37] Weilin Li and Wenjing Liao. Stable super-resolution limit and smallest singular value of restricted fourier matrices. *Applied and Computational Harmonic Analysis*, 51:118–156, 2021.
- [38] Weilin Li, Wenjing Liao, and Albert Fannjiang. Super-resolution limit of the ESPRIT algorithm. *IEEE Transactions on Information Theory*, 66(7):4593–4608, 2020.
- [39] Wenjing Liao. MUSIC for multidimensional spectral estimation: stability and super-resolution. *IEEE transactions on signal processing*, 63(23):6395–6406, 2015.
- [40] Wenjing Liao and Albert C. Fannjiang. MUSIC for single-snapshot spectral estimation: Stability and super-resolution. *Applied and Computational Harmonic Analysis*, 40(1):33–67, 2016.
- [41] Ping Liu. *Mathematical Theory of Computational Resolution Limit and Efficient Fast Algorithms for Super-Resolution*. Hong Kong University of Science and Technology (Hong Kong), 2021.
- [42] Ping Liu and Hai Zhang. A mathematical theory of computational resolution limit in multi-dimensional spaces. *Inverse Problems*, 37(10):104001, 2021.
- [43] Ping Liu and Hai Zhang. A theory of computational resolution limit for line spectral estimation. *IEEE Transactions on Information Theory*, 67(7):4812–4827, 2021.
- [44] Ping Liu and Hai Zhang. A mathematical theory of computational resolution limit in one dimension. *Applied and Computational Harmonic Analysis*, 56:402–446, 2022.
- [45] Ping Liu and Hai Zhang. A measurement decoupling based fast algorithm for superresolving point sources with multi-cluster structure. *arXiv preprint arXiv:2204.00469*, 2022.
- [46] Tsung-Hsien Liu and Jerry M Mendel. Azimuth and elevation direction finding using arbitrary array geometries. *IEEE Transactions on Signal Processing*, 46(7):2061–2065, 1998.

- [47] Leon B Lucy. Resolution limits for deconvolved images. *The Astronomical Journal*, 104:1260–1265, 1992.
- [48] Leon B Lucy. Statistical limits to super resolution. *Astronomy and Astrophysics*, 261:706, 1992.
- [49] Ankur Moitra. Super-resolution, extremal functions and the condition number of vandermonde matrices. In *Proceedings of the Forty-seventh Annual ACM Symposium on Theory of Computing*, STOC '15, pages 821–830, New York, NY, USA, 2015. ACM.
- [50] Veniamin I Morgenshtern. Super-resolution of positive sources on an arbitrarily fine grid. *arXiv preprint arXiv:2005.06756*, 2020.
- [51] Veniamin I. Morgenshtern and Emmanuel J. Candès. Super-resolution of positive sources: The discrete setup. *SIAM Journal on Imaging Sciences*, 9(1):412–444, 2016.
- [52] David W Pentico. Assignment problems: A golden anniversary survey. *European Journal of Operational Research*, 176(2):774–793, 2007.
- [53] Clarice Poon and Gabriel Peyré. Multidimensional sparse super-resolution. *SIAM Journal on Mathematical Analysis*, 51(1):1–44, 2019.
- [54] Sripad Ram, E Sally Ward, and Raimund J Ober. Beyond rayleigh's criterion: a resolution measure with application to single-molecule microscopy. *Proceedings of the National Academy of Sciences*, 103(12):4457–4462, 2006.
- [55] Lord Rayleigh. Xxxi. investigations in optics, with special reference to the spectroscope. *The London, Edinburgh, and Dublin Philosophical Magazine and Journal of Science*, 8(49):261–274, 1879.
- [56] Jorma Rissanen. Modeling by shortest data description. *Automatica*, 14(5):465–471, 1978
- [57] M.J. Rust, M. Bates, and X. Zhuang. Sub-diffraction-limit imaging by stochastic optical reconstruction microscopy (storm). *Nat. Methods*, 3:793–796, 2006.
- [58] Ralph Schmidt. Multiple emitter location and signal parameter estimation. *IEEE transactions on antennas and propagation*, 34(3):276–280, 1986.
- [59] Arthur Schuster. An introduction to the theory of optics. E. Arnold, 1904.
- [60] Gideon Schwarz et al. Estimating the dimension of a model. *The annals of statistics*, 6(2):461–464, 1978.
- [61] Morteza Shahram and Peyman Milanfar. Imaging below the diffraction limit: a statistical analysis. *IEEE Transactions on image processing*, 13(5):677–689, 2004.
- [62] Morteza Shahram and Peyman Milanfar. Statistical analysis of achievable resolution in incoherent imaging. In *Signal and Data Processing of Small Targets 2003*, volume 5204, pages 1–9. International Society for Optics and Photonics, 2004.

- [63] Morteza Shahram and Peyman Milanfar. On the resolvability of sinusoids with nearby frequencies in the presence of noise. *IEEE Transactions on Signal Processing*, 53(7):2579–2588, 2005.
- [64] Carroll Mason Sparrow. On spectroscopic resolving power. *The Astrophysical Journal*, 44:76, 1916.
- [65] Petre Stoica and Arye Nehorai. MUSIC, maximum likelihood, and Cramer-Rao bound. *IEEE Transactions on Acoustics, speech, and signal processing*, 37(5):720–741, 1989.
- [66] AL Swindlehurst and THOMAS Kailath. Azimuth/elevation direction finding using regular array geometries. *IEEE Transactions on Aerospace and Electronic Systems*, 29(1):145–156, 1993.
- [67] Gongguo Tang. Resolution limits for atomic decompositions via markov-bernstein type inequalities. In *2015 International Conference on Sampling Theory and Applications (SampTA)*, pages 548–552. IEEE, 2015.
- [68] Gongguo Tang, Badri Narayan Bhaskar, and Benjamin Recht. Near minimax line spectral estimation. *IEEE Transactions on Information Theory*, 61(1):499–512, 2014.
- [69] Gongguo Tang, Badri Narayan Bhaskar, Parikshit Shah, and Benjamin Recht. Compressed sensing off the grid. *IEEE transactions on information theory*, 59(11):7465–7490, 2013.
- [70] V. VOLKER Westphalsilvio, O. Rizzolimarcel, A. Lauterbachdirk, J. Kaminereinhard, and S.W. Hell. Video-rate far-field optical nanoscopy dissects synaptic vesicle movementvideo-rate far-field optical nanoscopy dissects synaptic vesicle movement. *Science*, 320:246–249, 2008.
- [71] Harald Volkmann. Ernst abbe and his work. Applied optics, 5(11):1720–1731, 1966.
- [72] Feng Wang, Xiaowei Cui, Mingquan Lu, and Zhenming Feng. Decoupled 2d direction-of-arrival estimation based on sparse signal reconstruction. *EURASIP Journal on Advances in Signal Processing*, 2015(1):1–16, 2015.
- [73] Yung-Yi Wang, Liang-Cheng Lee, Shih-Jen Yang, and Jiunn-Tsair Chen. A tree structure one-dimensional based algorithm for estimating the two-dimensional direction of arrivals and its performance analysis. *IEEE transactions on antennas and propagation*, 56(1):178–188, 2008.
- [74] Mati Wax and Thomas Kailath. Detection of signals by information theoretic criteria. *IEEE Transactions on acoustics, speech, and signal processing*, 33(2):387–392, 1985.
- [75] Mati Wax and Ilan Ziskind. Detection of the number of coherent signals by the mdl principle. *IEEE Transactions on Acoustics, Speech, and Signal Processing*, 37(8):1190–1196, 1989.

- [76] C-C Yeh, J-H Lee, and Y-M Chen. Estimating two-dimensional angles of arrival in coherent source environment. *IEEE transactions on acoustics, speech, and signal processing*, 37(1):153–155, 1989.
- [77] Nuri Yilmazer, Raul Fernandez-Recio, and Tapan K Sarkar. Matrix pencil method for simultaneously estimating azimuth and elevation angles of arrival along with the frequency of the incoming signals. *Digital Signal Processing*, 16(6):796–816, 2006.
- [78] Michael D Zoltowski, Martin Haardt, and Cherian P Mathews. Closed-form 2-d angle estimation with rectangular arrays in element space or beamspace via unitary esprit. *IEEE Transactions on Signal Processing*, 44(2):316–328, 1996.
- [79] Michael D Zoltowski and Demosthenis Stavrinides. Sensor array signal processing via a procrustes rotations based eigenanalysis of the esprit data pencil. *IEEE transactions on acoustics, speech, and signal processing,* 37(6):832–861, 1989.